

Meeting of the DDA Board of Directors Meeting Room A July 19, 2022 - 8:00 a.m.

AGENDA

- Call to Order DJ Boyd
- 2. Audience Comments (3-minute limit)
- 3. Approval of Agenda and Consent Agenda
- 4. Consent Agenda
 - a. June 2022 Financial Statement (Attachment 4.a)
 - b. June 2022 Invoice Report (Attachment 4.b)
 - c. June 21, 2022 Joint Meeting Minutes (Attachment 4.c)
 - d. June EV Charging Usage (Attachment 4.d)
- 5. Downtown Street Closure Update
 - a. City Council Discussion August 1, 2022
 - b. Cost of Road Closures (Attachment 5.b)
- 6. Northville Downs
 - a. Citizens District Council (Attachment 6.a)
 - b. Place Making Recommendations (Attachment 6.b)
 - c. DPAC Update Shawn Riley
- 7. Committee Information and Updates
 - a. Design Committee Lori Ward
 - b. Marketing Committee Shawn Riley (Attachment 7.b)
 - i. DDA Walking Map (Attachment 7.b.i)
 - ii. DDA Restaurant Guide (Attachment 7.b.ii)
 - c. Parking Committee No Report
 - d. Organizational Committee DJ Boyd
 - i. New Date for DDA Board meetings 4th Tuesday of the month
 - e. Economic Development Committee No Report
 - f. Sustainability Committee Dave Gutman
- 8. Future Meetings / Important Dates
 - a. Sustainability Committee Meeting No meeting
 - b. Economic Development Committee TBD
 - c. Marketing Committee Meeting August 4, 2022
 - d. Design Committee Meeting August 8, 2022
 - e. Executive Committee Meeting August 10, 2022
 - f. DDA Board Meeting August 23, 2022
 - g. Parking Committee TBD
- 9. Board and Staff Communications
- 10. Adjournment Next Meeting August 23, 2022

07/08/2022 03:11 PM

User: GBELL

DB: Northville

REVENUE AND EXPENDITURE REPORT FOR CITY OF NORTHVILLE

Attachment 4.a

PERIOD ENDING 06/30/2022

% Fiscal Year Completed: 100.00

JUNE BENCHMARK 100%

ORIGINAL 2021-22 06/30/2022 MONTH 06/30/22 BALANCE % BDGT			OONE DENCHMARK 100%			7 CMT1/TM1/ FOD	7,17,7,17,7,17,17	
MINISTER PRINCE			2021-22 ORIGINAL	2021-22	YTD BALANCE 06/30/2022	ACTIVITY FOR MONTH 06/30/22	AVAILABLE BALANCE	% BDGT
Reviews Pept 000 Page Pept 000 Page 000 Pa	GL NUMBER	DESCRIPTION						USED
Rept DOO	Fund 248 - DOWNTO	WN DEVELOPMENT AUTHORITY						
REDIEDRY TAKES 769,414,00								
248-000-104-000 CUNNENT FROEHRY TAXES 769.414.00 767.750.00 767.50-46 0.00 (0.46) 100.00 248-000-120.00 BLQ CHRS PROF TAXES COLLECTED 0.00 0.00 7.270.00 727	÷							
248-000-412.000 DAG TERMS PROFT TAXES COLLECTED 0.00 0.00 127.00 727.00 (727.00) 100.00 1248-000-418.000 PHOSPHYS TAXES - CHEEN (500.00) 5.000.00 6.225.64 0.00 (1.225.64) 1248-000-418.000 PHOSPHYS TAXES - CHEEN (500.00) 5.000.00 6.225.64 0.00 (1.225.64) 1248-000-418.000 PHOSPHYS TAXES - CHEEN (500.00) 5.000.00 6.225.64 0.00 (1.225.64) 1248-000-418.000 PHOSPHYS TAXES - CHEEN (500.00) 5.000.00 6.3392.05 0.00 (1.225.64) 100.02 1248-000-451.000 PHOSPHYS TAXES - CHEEN (500.00) 5.000.00 6.3392.05 0.00 (1.256.65) 100.02 11.000.00 12.000.000 PHOSPHYS TAXES - CHEEN (500.00) 15.000.00 11.000.00 12.000.00		CUIDDENT DDODEDTV TAYES	769 /1/ 00	767 750 00	767 750 46	0 00	(0.46)	100 00
248-000-418.000 PMOCRATY TAXES - OTHER (500.00) 5.00.00 6.225.64 0.00 (1.225.64) 124.51 248-800-451.000 DBA OFERATING LEVY (64.025.00 83,93.00 83,93.00 838,95.65 727.00 (1.952.65) 100.23 ELCENSES, FIES, 6 PERMITS 8 0.00 180.00 180.00 180.00 1.000 0.00 100.80 100.23 ELCENSES, FIES, 6 PERMITS 8 0.00 15.000 11,977.87 3.603.00 75.98 ELCENSES, FIES, 8 PERMITS 8 0.00 15.000 11,977.87 3.603.00 75.98 ELGENSES, FIES, 8 PERMITS 8 0.00 15.000 11,977.00 1,577.87 3.603.00 75.98 ELGENSES, FIES, 8 PERMITS 8 0.00 15.000.00 11,977.00 1,577.87 3.603.00 75.98 ELGENSES, FIES, 8 PERMITS 8 0.00 15.000.00 11,977.00 1,577.87 3.603.00 75.98 ELGENSES, FIES, 8 PERMITS 8 0.00 0 39.868.00 39.868.04 0.00 (0.04) 100.00 EVAIL REVENUES 8 0.00 0 0.00 0.00 0.00 0.00 0.00 0.00				•				
ENCERTY TAXES							,	
LICENSER, FEES, & PREMITS 248-000-490.090 NEWSSAURH HACK REGISTRATION FREES 0.00 15,000.00 11,397.00 01,577.87 3,603.00 75.98 LICENSER, FEES, & PERMITS 0.00 15,180.00 11,577.00 1,577.87 3,603.00 76.26 STATE REVENUES STATE REVENUES STATE REVENUES 34,000.00 39,868.00 39,868.04 0.00 (0.04) 100.00 STATE REVENUES STATE REVENUES WISCELLANDOUS REVENUES 428-000-573.000 LCSA = PERS PROF TAX REIMBURSEMENT 34,000.00 39,868.00 39,868.04 0.00 (0.04) 100.00 WISCELLANDOUS REVENUES 428-000-626.000 MISCELLANDOUS REVENUE 0.00 0.00 995.87 0.00 (995.87) 100.00 248-000-626.100 EV CHARGING STATION REVENUE 0.00 1,360.00 0.00 1,256.00 1.00 1,256.00 (1,256.00) 10.00 1,256.00 (1,256.00) 10.00 MISCELLANDOUS REVENUES 0.00 0.00 1,256.00 1.256.00 (1,256.00) 10.00 1,256.00 (1,256.00) 10.00 MISCELLANDOUS REVENUES 0.00 0.00 1,256.00 1,256.00 (1,256.00) 10.00 1,256.00 (1,256.00) 10.00 1,256.00 (1,256.00) 10.00 1.256.00 (1,256.00) 10.00 1.256.00 (1,256.00) 10.00 1.256.00 (1,256.00) 10.00 MISCELLANDOUS REVENUES 0.00 0.00 1,256.00 1,256.00 (1,256.00) 10.00 MISCELLANDOUS REVENUES 0.00 0.00 1,256.00 (1,256.00) 10.00 1.256.00 (1,256.00) 10.00 1.256.00 (1,256.00) 10.00 1.256.00 (1,256.00) 10.00 MISCELLANDOUS REVENUES 0.00 0.00 1,256.00 (1,256.00) 10.00 1.256.00 (1,256.00) 10.00 MISCELLANDOUS REVENUES 0.00 0.00 1,256.00 (1,256.00) 10.00 MISCELLANDOUS REVENUES 0.00 0.00 1,256.00 (1,256.00) 10.00 MISCELLANDOUS REVENUES 0.00 0.00 1.256.00 (1,256.00) 10.00 (1,256.00) 10.00 MISCELLANDOUS REVENUES 0.00 0.00 0.00 1.256.00 (1,256.00) 10.00 MISCELLANDOUS REVENUES 0.00 0.00 0.00 0.00 0.00 0.00 0.00 0.	248-000-451.000	DDA OPERATING LEVY	64,025.00	63,393.00	63,392.55	0.00	0.45	100.00
248-000-490.090 NEWSIADER RACK REGISTRATION FEES 0.00 15,000.00 11,397.00 0.00 0.00 0.00 0.00 0.00 0.00 0.00	PROPERTY TAXES		832,939.00	836,143.00	838,095.65	727.00	(1,952.65)	100.23
248-000-650.300 OUTDOOR DINING/RETAIL FERMIT FEES 0.00 15,000.00 11,397.00 1,577.87 3,603.00 75.98 LICENSES, FEES, & PERMITS 3,603.00 76.26 STATE REVENUES 34,000.00 1,577.87 3,603.00 76.26 STATE REVENUES 34,000.00 39,868.00 39,868.04 0.00 (0.04) 100.00 STATE REVENUES 34,000.00 39,868.00 39,868.04 0.00 (0.04) 100.00 STATE REVENUES 34,000.00 39,868.00 39,868.04 0.00 (0.04) 100.00 STATE REVENUES 248-000-626.000 MISCELLANGOUS REVENUE 200.00 0.00 995.87 0.00 (995.87) 100.00 248-000-626.10 EV CHAGGING STATION REVENUE 0.00 1,960.00 0.00 0.00 1,360.00 0.00 248-000-61.10 EV CHAGGING STATION REVENUE 0.00 1,000 1,256.00 1,256.00 (1,256.00 1	LICENSES, FEES, &	PERMITS						
LICENSES, FEES, & PERMITS 0.00 15,180.00 11,577.00 1,577.87 3,603.00 76.26 STATE REVENUES 248-000-573.000 LCSA - DERS PROD TAX REIMBURSEMENT 34,000.00 39,868.00 39,868.04 0.00 0.04) 100.00 STATE REVENUES 248-000-626.000 MISCELLIANEOUS REVENUES 248-000-626.100 MISCELLIANEOUS REVENUES 248-000-626.100 MISCELLIANEOUS REVENUES 248-000-626.100 MISCELLIANEOUS REVENUES 200.00 1,560.00 1,760.00 1,760.00 1,760.00 1,760.00 1,760.00 1,760.00 1,760.00 1,760.00 1,760.00 1,760.00 1,760.00 1,760.00 1,760.00 1,760.00 1,760.00 1,760.00 1,760.00 1,760.00		NEWSPAPER RACK REGISTRATION FEES	0.00		180.00	0.00	0.00	100.00
STATE REVENUES 248-000-573.000 LCSA - PERS PROP TAX REIMBURSEMENT 34,000.00 39,868.00 39,868.04 0.00 (0.04) 100.00 STATE REVENUES 34,000.00 39,868.00 39,868.04 0.00 (0.04) 100.00 MISCELLANEOUS REVENUES 200.00 0.00 0.00 995.87 0.00 (995.87) 100.00 248-000-626.000 MISCELLANEOUS REVENUE 200.00 0.00 1,560.00 0.00 1,256.00 1.256.00 (1.256.00) 1.256.	248-000-490.100	OUTDOOR DINING/RETAIL PERMIT FEES						
248-000-573.000 LCSA - PERS PROP TAX REIMBURSEMENT 34,000.00 39,868.00 39,868.04 0.00 (0.04) 100.00 STATE REVENUES 34,000.00 39,868.00 39,868.04 0.00 (0.04) 100.00 MISCELLANEOUS REVENUES 248-000-626.000 MISCELLANEOUS REVENUE 200.00 0.00 995.87 0.00 (995.87) 100.00 248-000-626.110 EV CHARGING STATION REVENUE 0.00 1,360.00 0.00 1,260.00 1,260.00 1,260.00 1,260.00 0.00 1,260.00 0.00 1,260.00 0.00 1,260.00 0.00 1,260.00 0.00 1,260.00 0.00 1,260.00 0.00 1,260.00 0.00 1,260.00 0.00 0.00 1,260.00 0.00 0.00 0.00 0.00 0.00 0.00 0.0	LICENSES, FEES, &	PERMITS	0.00	15,180.00	11,577.00	1,577.87	3,603.00	76.26
MISCELLANEOUS REVENUES MISCELLANEOUS REVENUES 248-000-626.000 MISCELLANEOUS REVENUE 248-000-626.110 EV CHARGING STATION REVENUE 200.00 1,360.00 0.00 995.87 0.00 (995.87) 100.00 248-000-626.110 EV CHARGING STATION REVENUE 0.00 1,360.00 0.00 1.256.00 1.00 1.256.00 1.256.00 (1,256.00) 1.266.00 1.256.00 (1,256.00) 100.00 1.00 1,360.00 0.00 0.00 1.256.00 1.256.00 (1,256.00) 100.00 INTEREST INTEREST 248-000-655.190 INTEREST - MI CLASS 1 DISTRIBUTED 75.00 140.00 1.77.98 59.31 (37.98) 1.27.13 248-000-655.200 LONG TERM INVESYMENT RAININGS 8.000.00 6.000.00 6.074.04 334.69 (74.04) 101.23 248-000-655.000 INVESTMENT POOL BANK FEES 0.00 (100.00) (37.62) 0.00 (62.38) 37.62 248-000-655.000 INVESTMENT POOL BANK FEES 0.00 (100.00) (37.62) 0.00 (62.38) 37.62 248-000-656.500 INVESTMENT MANAGEMENT FEES 0.00 (200.00) (171.18) (27.50) (28.82) 85.59 248-000-656.700 CUSTODIAL FEES (600.00) (750.00) (131.52) (7.67) (8.48) 93.94 248-000-657.000 UNREALIZED MARKET CHANGE IN INVESTMENTS 0.00 (21.000.00) (21.339.24) (1.775.13) 339.24 101.62 INTEREST NOON 1,360.00 1,360.00 0.00 0.00 0.00 0.00 0.00 0.00 RENITAL INCOME 248-000-657.020 RENT - SHORT TERM 0.00 1,360.00 1,360.00 0.00 0.00 0.00 100.00 RENITAL INCOME 248-000-677.020 RENT - SHORT TERM 0.00 1,360.00 1,360.00 0.00 0.00 0.00 100.00 RENITAL INCOME 248-000-674.020 SPONSORSHIPS - HEAT IN THE STREET 3,000.00 38,795.00 38,795.10 0.00 (200.00) (200.00) 120.00 RENITAL INCOME 248-000-674.020 SPONSORSHIPS - HEAT IN THE STREET 3,000.00 38,795.00 38,795.10 0.00 (200.00) (200.00) 100.00 RENITAL INCOME 348-000-674.020 SPONSORSHIPS - HEAT IN THE STREET 3,000.00 38,795.00 38,795.10 0.00 (200.00) (200.00) 100.00 RENITAL INCOME 348-000-674.020 SPONSORSHIPS - HEAT IN THE STREET 3,000.00 38,795.00 38,795.10 0.00 (200.00) (200.00) 100.00 RENITAL INCOME 348-000-674.020 SPONSORSHIPS - HEAT IN THE STREET 3,000.00 39,420.00 39,620.10 200.00 (200.00) 100.00 RENITAL INCOME 348-000-674.020 SPONSORSHIPS - HEAT IN THE STREET 3,000.00 39,420.00 39,620.10 200.00 (200.00) 100.00 348	STATE REVENUES							
MISCELLANEOUS REVENUES 248-000-626.000 MISCELLANEOUS REVENUE 200.00 0.00 995.87 0.00 (995.87) 100.00 248-000-626.110 EV CHARGING STATION REVENUE 0.00 1,360.00 1.00 1.266.00 1,266.00 1,260.00 100.00 1.266.00 1.2	248-000-573.000	LCSA - PERS PROP TAX REIMBURSEMENT	34,000.00	39,868.00	39,868.04	0.00	(0.04)	100.00
248-000-625.000 MISCELLAMEOUS REVENUE 20.00 0.00 995.87 0.00 (995.87) 100.00 248-000-626.110 EV CHARGING STATION REVENUE 0.00 1.360.00 0.00 0.00 1.256.00 (1.256.00) 100.00 248-000-679.000 INSURANCE PROCEEDS 0.00 1.360.00 0.00 1.256.00 1.256.00 (1.256.00) 100.00 MISCELLAMEOUS REVENUES 200.00 1.360.00 2.251.87 1.256.00 (1.256.00) 100.00 MISCELLAMEOUS REVENUES 200.00 1.360.00 2.251.87 1.256.00 (1.256.00) 100.00 MISCELLAMEOUS REVENUES 200.00 1.360.00 2.251.87 1.256.00 (1.256.00) 100.00 MISCELLAMEOUS REVENUES 200.00 1.360.00 1.77.98 5.9.31 (37.98) 127.13 248-000-665.190 INTEREST MI CLASS 1 DISTRIBUTED 75.00 140.00 177.98 5.9.31 (37.98) 127.13 248-000-665.200 LONG TERM INVESTMENT PEARNINGS 8.000.00 6.000.00 6.074.04 334.69 (74.04) 101.23 248-000-665.000 INVESTMENT POOL BANK FESS 0.00 (100.00) (37.62) 0.00 (62.38) 37.62 248-000-665.500 BANK LOCKBOX FESS 0.00 (100.00) (750.00) (640.65) (334.45) (109.35) 85.42 248-000-665.000 BANK LOCKBOX FESS 0.00 (200.00) (171.18) (27.50) (28.82) 85.59 248-000-665.000 BANK LOCKBOX FESS 0.00 (200.00) (171.18) (27.50) (28.82) 85.59 248-000-665.000 UNREALIZED MARKET CHANGE IN INVESTMENTS 0.00 (20.000) (131.52) (7.67) (8.48) 93.94 248-000-667.000 UNREALIZED MARKET CHANGE IN INVESTMENTS 0.00 (21.000.00) (21.339.24) (1.775.13) 339.24 101.62 INTEREST 0.00 (20.000 FRIT - SHORT TERM 0.00 1.360.00 1.360.00 0.00 0.00 0.00 100.00 RENTAL INCOME 248-000-667.020 RENT - SHORT TERM 0.00 1.360.00 1.360.00 0.00 0.00 0.00 100.00 GRANTS & OTHER LOCAL SOURCES 30.000.00 38,795.10 0.00 (20.000) (STATE REVENUES		34,000.00	39,868.00	39,868.04	0.00	(0.04)	100.00
248-000-626.110 EV CHARGING STATION REVENUE 0.00 1,360.00 0.00 1,256.00 1,2	MISCELLANEOUS REV	ENUES						
248-000-678.000 INSURANCE PROCEEDS 0.00 0.00 1,255.00 1,255.00 (1,255.00) 100.00 MISCELLANEOUS REVENUES 200.00 1,360.00 2,251.87 1,256.00 (891.87) 165.58 INTEREST 248-000-665.190 INTEREST - MI CLASS 1 DISTRIBUTED 75.00 140.00 177.98 59.31 (37.98) 127.13 248-000-665.200 LONG TERM INVESTMENT EARNINGS 8,000.00 6,000.00 6,074.04 334.69 (74.04) 101.23 248-000-665.400 INVESTMENT FOOL BANK FEES 0.00 (100.00) (37.62) 0.00 (62.38) 37.62 248-000-665.500 INVESTMENT FOOL BANK FEES 0.00 (100.00) (37.62) 0.00 (62.38) 37.62 248-000-665.00 BANK LOCKBOX FEES 0.00 (200.00) (171.18) (27.50) (28.42) 85.59 248-000-665.00 UNRESTMENT FEES (125.00) (140.00) (131.52) (7.67) (8.48) 93.94 248-000-669.000 UNREALIZED MARKET CHANGE IN INVESTMENTS 0.00 (21,000.00) (21,339.24) (1,775.13) 339.24 101.62 INTEREST 7,350.00 (16,050.00) (16,068.19) (1,454.75) 18.19 100.11 RENTAL INCOME 248-000-667.020 RENT - SHORT TERM 0.00 1,360.00 1,360.00 0.00 0.00 0.00 100.00 GRANTS & OTHER LOCAL SOURCES 248-000-677.000 SPONSORSHIPS - HEAT IN THE STREET 3,000.00 38,795.00 38,795.10 0.00 (200.00) (200.00) (200.00) 100.00 GRANTS & OTHER LOCAL SOURCES 33,000.00 39,420.00 39,620.10 200.00 (200.10) 100.50 Total Dept 000 907,489.00 917,281.00 916,704.47 2,306.12 576.53 99.94							,	
INTEREST 248-000-665.190 INTEREST - MI CLASS 1 DISTRIBUTED 75.00 140.00 177.98 59.31 (37.98) 127.13 248-000-665.200 LONG TERM INVESTMENT EARNINGS 8,000.00 6,000.00 (37.62) 0.00 (62.38) 37.62 248-000-665.400 INVESTMENT POOL BANK FEES 0.00 (100.00) (37.62) 0.00 (62.38) 37.62 248-000-665.500 INVESTMENT MANAGEMENT FEES (600.00) (750.00) (640.65) (38.45) (102.35) 37.62 248-000-665.500 EANIX LOCKBOX FEES 0.00 (200.00) (171.18) (27.50) (28.82) 85.59 248-000-665.000 UNREALIZED MARKET CHANGE IN INVESTMENTS 0.00 (21,000.00) (21,000.00) (21,339.24) (1,775.13) 339.24 101.62 INTEREST 7,350.00 (16,050.00) (16,068.19) (1,454.75) 18.19 100.11 RENTAL INCOME 248-000-667.020 RENT - SHORT TERM 0.00 1,360.00 1,360.00 0.00 0.00 0.00 100.00 GRANTS & OTHER LOCAL SOURCES 248-000-674.020 SPONSORSHIPS - HEAT IN THE STREET 3,000.00 38,795.00 38,795.10 0.00 (200.00) (200.00) 100.00 GRANTS & OTHER LOCAL SOURCES 33,000.00 39,420.00 39,620.10 20.000 (200.01) 100.51 Total Dept 000 907,489.00 917,281.00 916,704.47 2,306.12 576.53 99.94							· ·	
INTEREST 248-000-665.190 INTEREST - MI CLASS 1 DISTRIBUTED 75.00 140.00 177.98 59.31 (37.98) 127.13 248-000-665.200 LONG TERM INVESTMENT EARNINGS 8,000.00 6,000.00 6,074.04 334.69 (74.04) 101.23 248-000-665.400 INVESTMENT POOL BANK FEES 0.00 (100.00) (37.62) 0.00 (62.38) 37.62 248-000-665.500 INVESTMENT MANAGEMENT FEES (600.00) (750.00) (640.55) (38.45) (109.35) 85.42 248-000-665.600 BANK LOCKBOX FEES 0.00 (200.00) (171.18) (27.50) (28.82) 85.59 248-000-665.700 CUSTODIAL FEES (125.00) (140.00) (131.52) (7.67) (8.48) 93.94 248-000-669.00 UNREALIZED MARKET CHANGE IN INVESTMENTS 0.00 (21.000.00) (12.339.24) (1.775.13) 339.24 101.62 INVESTMENT TO THE POOL OF TH		-						
248-000-665.190 INTEREST - MI CLASS 1 DISTRIBUTED 75.00 140.00 177.98 59.31 (37.98) 127.13 248-000-665.200 LONG TERM INVESTMENT EARNINGS 8,000.00 6,000.00 6,074.04 334.69 (74.04) 101.23 248-000-665.200 INVESTMENT POOL BANK FEES 0.00 (100.00) (37.62) 0.00 (62.38) 37.62 248-000-665.500 INVESTMENT MANAGEMENT FEES (600.00) (750.00) (640.65) (38.45) (109.35) 85.42 248-000-665.500 EARN LOCKDOX FEES 0.00 (200.00) (171.18) (27.50) (28.82) 85.59 248-000-665.00 CUSTODIAL FEES (125.00) (140.00) (131.52) (7.67) (8.48) 93.94 248-000-665.00 UNREALIZED MARKET CHANGE IN INVESTMENTS 0.00 (21,000.00) (21,339.24) (1,775.13) 339.24 (10.62) INTEREST 7,350.00 (16,050.00) (16,050.00) (16,068.19) (1,454.75) 18.19 100.11 RENTAL INCOME 248-000-667.020 RENT - SHORT TERM 0.00 1,360.00 1,360.00 0.00 0.00 0.00 100.00 RENTAL INCOME 248-000-667.020 RENT - SHORT TERM 0.00 1,360.00 1,360.00 0.00 0.00 0.00 100.00 RENTAL INCOME 248-000-667.020 SPONSORSHIPS - HEAT IN THE STREET 3,000.00 625.00 825.00 200.00 (200.00) 132.00 248-000-677.000 SPONSORSHIPS - HEAT IN THE STREET 3,000.00 33,795.00 38,795.10 0.00 (200.00) 132.00 GRANTS & OTHER LOCAL SOURCES 33,000.00 39,420.00 39,620.10 200.00 (200.10) 100.00 GRANTS & OTHER LOCAL SOURCES 33,000.00 39,420.00 39,620.10 200.00 (200.10) 100.00 GRANTS & OTHER LOCAL SOURCES 33,000.00 917,281.00 916,704.47 2,306.12 576.53 99.94	MISCELLANEOUS REV	ENUES	200.00	1,360.00	2,251.87	1,256.00	(891.87)	165.58
248-000-665.200 LONG TERM INVESTMENT EARNINGS 8,000.00 6,000.00 6,074.04 334.69 (74.04) 101.23 248-000-665.400 INVESTMENT FOOL BANK FEES 0.000 (100.00) (37.62) 0.00 (62.38) 37.62 248-000-665.500 INVESTMENT MANAGEMENT FEES (600.00) (750.00) (640.65) (38.45) (109.35) 85.42 248-000-665.500 EARK LOCKBOX FEES 0.000 (200.00) (171.18) (27.50) (28.82) 85.59 (248-000-665.700 CUSTOTAL FEES (125.00) (140.00) (131.52) (7.67) (8.48) 93.94 248-000-669.000 UNREALIZED MARKET CHANGE IN INVESTMENTS 0.00 (21,000.00) (21,339.24) (1,775.13) 339.24 101.62 INTEREST 7,350.00 (16,050.00) (16,068.19) (1,454.75) 18.19 100.11 RENTAL INCOME 248-000-667.020 RENT - SHORT TERM 0.00 1,360.00 1,360.00 0.00 0.00 0.00 100.00 RENTAL INCOME 248-000-667.020 RENT - SHORT TERM 0.00 1,360.00 1,360.00 0.00 0.00 0.00 100.00 RENTAL INCOME 248-000-677.020 SPONSORSHIPS - HEAT IN THE STREET 3,000.00 625.00 825.00 200.00 (200.00) 132.00 248-000-674.020 SPONSORSHIPS - HEAT IN THE STREET 3,000.00 38,795.00 38,795.10 0.00 (200.00) (200.00) 100.00 GRANTS & OTHER LOCAL SOURCES 33,000.00 39,420.00 39,620.10 200.00 (200.01) 100.51 Total Dept 000 907,489.00 917,281.00 916,704.47 2,306.12 576.53 99.94								
248-000-665.400 INVESTMENT POOL BANK FEES 0.00 (100.00) (37.62) 0.00 (62.38) 37.62 248-000-665.500 INVESTMENT MANAGEMENT FEES (600.00) (750.00) (640.65) (38.45) (109.35) 85.42 248-000-665.600 BANK LOCKBOX FEES 0.00 (200.00) (171.18) (27.50) (28.82) 85.59 248-000-665.700 CUSTODIAL FEES (125.00) (140.00) (131.52) (7.67) (8.48) 93.94 248-000-665.700 UNREALIZED MARKET CHANGE IN INVESTMENTS 0.00 (21,000.00) (21,339.24) (1,775.13) 339.24 101.62 INTEREST 7,350.00 (16,050.00) (16,068.19) (1,454.75) 18.19 100.11 RENTAL INCOME 248-000-667.020 RENT - SHORT TERM 0.00 1,360.00 1,360.00 0.00 0.00 100.00 RENTAL INCOME 248-000-674.020 SPONSORSHIPS - HEAT IN THE STREET 3,000.00 625.00 825.00 200.00 (200.00) 132.00 248-000-677.000 SPONSORSHIPS 30,000.00 38,795.00 38,795.10 0.00 (200.00) 100.00 GRANTS & OTHER LOCAL SOURCES 33,000.00 39,420.00 39,620.10 200.00 (200.00) 100.51 Total Dept 000 907,489.00 917,281.00 916,704.47 2,306.12 576.53 99.94								
248-000-665.500 INVESTMENT MANAGEMENT FEES (600.00) (750.00) (640.65) (38.45) (109.35) 85.42 248-000-665.600 BANK LOCKBOX FEES 0.00 (200.00) (171.18) (27.50) (28.82) 85.59 248-000-665.600 BANK LOCKBOX FEES 0.00 (200.00) (171.18) (27.50) (28.82) 85.59 248-000-665.700 CUSTODIAL FEES (125.00) (140.00) (131.52) (7.67) (8.48) 93.94 248-000-669.000 UNREALIZED MARKET CHANGE IN INVESTMENTS 0.00 (21,000.00) (21,339.24) (1,775.13) 339.24 101.62 INTEREST 7,350.00 (16,050.00) (16,068.19) (1,454.75) 18.19 100.11 RENTAL INCOME 248-000-667.020 RENT - SHORT TERM 0.00 1,360.00 1,360.00 0.00 0.00 0.00 100.00 RENTAL INCOME 0.00 1,360.00 1,360.00 0.00 0.00 0.00 100.00 RENTAL INCOME 0.00 1,360.00 1,360.00 0.00 0.00 0.00 100.00 RENTAL INCOME 0.00 0.00 0.00 0.00 0.00 0.00 0.00 0.			•	•	•		, ,	
248-000-665.700 CUSTODIAL FEES (125.00) (140.00) (131.52) (7.67) (8.48) 93.94 248-000-669.000 UNREALIZED MARKET CHANGE IN INVESTMENTS 0.00 (21,000.00) (21,339.24) (1,775.13) 339.24 101.62 INTEREST 7,350.00 (16,050.00) (16,068.19) (1,454.75) 18.19 100.11 RENTAL INCOME 248-000-667.020 RENT - SHORT TERM 0.00 1,360.00 1,360.00 0.00 0.00 100.00 RENTAL INCOME 0.00 1,360.00 1,360.00 0.00 0.00 100.00 GRANTS & OTHER LOCAL SOURCES 248-000-674.020 SPONSORSHIPS - HEAT IN THE STREET 3,000.00 38,795.00 38,795.10 0.00 (200.00) 132.00 248-000-677.000 SPONSORSHIPS 30,000.00 38,795.00 38,795.10 0.00 (0.10) 100.00 GRANTS & OTHER LOCAL SOURCES 33,000.00 39,420.00 39,620.10 200.00 (200.10) 100.51 Total Dept 000 907,489.00 917,281.00 916,704.47 2,306.12 576.53 99.94				,			, ,	
248-000-669.000 UNREALIZED MARKET CHANGE IN INVESTMENTS 0.00 (21,000.00) (21,339.24) (1,775.13) 339.24 101.62 INTEREST 7,350.00 (16,050.00) (16,068.19) (1,454.75) 18.19 100.11 RENTAL INCOME 248-000-667.020 RENT - SHORT TERM 0.00 1,360.00 1,360.00 0.00 0.00 100.00 RENTAL INCOME 0.00 1,360.00 1,360.00 0.00 0.00 0.00 100.00 GRANTS & OTHER LOCAL SOURCES 248-000-674.020 SPONSORSHIPS - HEAT IN THE STREET 3,000.00 38,795.00 38,795.10 0.00 (200.00) 132.00 248-000-677.000 SPONSORSHIPS 30,000.00 38,795.00 38,795.10 0.00 (0.10) 100.00 GRANTS & OTHER LOCAL SOURCES 33,000.00 39,420.00 39,620.10 200.00 (200.10) 100.51 Total Dept 000 907,489.00 917,281.00 916,704.47 2,306.12 576.53 99.94								
TOTAL INCOME RENTAL INCOME 248-000-667.020 RENT - SHORT TERM 0.00 1,360.00 1,360.00 0.00 0.00 0.00 100.00 RENTAL INCOME GRANTS & OTHER LOCAL SOURCES 248-000-674.020 SPONSORSHIPS - HEAT IN THE STREET 3,000.00 38,795.00 38,795.00 38,795.10 0.00 (0.10) 100.00 GRANTS & OTHER LOCAL SOURCES 33,000.00 39,420.00 39,620.10 200.00 (200.00) 100.00 Total Dept 000 907,489.00 917,281.00 916,704.47 2,306.12 576.53 99.94								
RENTAL INCOME 248-000-667.020 RENT - SHORT TERM 0.00 1,360.00 1,360.00 0.00 0.00 100.00 RENTAL INCOME GRANTS & OTHER LOCAL SOURCES 248-000-674.020 SPONSORSHIPS - HEAT IN THE STREET 3,000.00 38,795.00 825.00 200.00 (200.00) 132.00 248-000-677.000 SPONSORSHIPS 30,000.00 38,795.00 38,795.10 0.00 (0.10) 100.00 GRANTS & OTHER LOCAL SOURCES 33,000.00 38,795.00 38,795.10 0.00 (200.00) 100.00 GRANTS & OTHER LOCAL SOURCES 33,000.00 39,420.00 39,620.10 200.00 (200.10) 100.51		UNREALIZED MARKET CHANGE IN INVESTMENTS						
248-000-667.020 RENT - SHORT TERM 0.00 1,360.00 1,360.00 0.00 0.00 100.00 RENTAL INCOME 0.00 1,360.00 1,360.00 0.00 0.00 100.00 GRANTS & OTHER LOCAL SOURCES 248-000-674.020 SPONSORSHIPS - HEAT IN THE STREET 3,000.00 625.00 825.00 200.00 (200.00) 132.00 248-000-677.000 SPONSORSHIPS 30,000.00 38,795.00 38,795.10 0.00 (0.10) 100.00 GRANTS & OTHER LOCAL SOURCES 33,000.00 39,420.00 39,620.10 200.00 (200.10) 100.51 Total Dept 000 907,489.00 917,281.00 916,704.47 2,306.12 576.53 99.94	INTEREST		7,350.00	(16,050.00)	(16,068.19)	(1,454.75)	18.19	100.11
RENTAL INCOME GRANTS & OTHER LOCAL SOURCES 248-000-674.020 SPONSORSHIPS - HEAT IN THE STREET 3,000.00 38,795.00 38,795.10 0.00 (200.00) 132.00 248-000-677.000 SPONSORSHIPS GRANTS & OTHER LOCAL SOURCES 33,000.00 38,795.00 38,795.10 0.00 (200.00) 100.00 39,420.00 39,620.10 200.00 (200.10) 100.51 Total Dept 000 907,489.00 917,281.00 916,704.47 2,306.12 576.53 99.94		DENIE CHODE EDDM	0.00	1 260 00	1 360 00	0.00	0.00	100 00
GRANTS & OTHER LOCAL SOURCES 248-000-674.020 SPONSORSHIPS - HEAT IN THE STREET 3,000.00 625.00 825.00 200.00 (200.00) 132.00 248-000-677.000 SPONSORSHIPS 30,000.00 38,795.00 38,795.10 0.00 (0.10) 100.00 GRANTS & OTHER LOCAL SOURCES 33,000.00 39,420.00 39,620.10 200.00 (200.10) 100.51 Total Dept 000 907,489.00 917,281.00 916,704.47 2,306.12 576.53 99.94		RENT - SHORT TERM						
248-000-674.020 SPONSORSHIPS - HEAT IN THE STREET 3,000.00 625.00 825.00 200.00 (200.00) 132.00 248-000-677.000 SPONSORSHIPS 30,000.00 38,795.00 38,795.10 0.00 (0.10) 100.00 GRANTS & OTHER LOCAL SOURCES 33,000.00 917,281.00 916,704.47 2,306.12 576.53 99.94	RENTAL INCOME		0.00	1,360.00	1,360.00	0.00	0.00	100.00
248-000-677.000 SPONSORSHIPS 30,000.00 38,795.00 38,795.10 0.00 (0.10) 100.00 GRANTS & OTHER LOCAL SOURCES 33,000.00 39,420.00 39,620.10 200.00 (200.10) 100.51 Total Dept 000 907,489.00 917,281.00 916,704.47 2,306.12 576.53 99.94				505.00	005.00		(000 00)	400.00
GRANTS & OTHER LOCAL SOURCES 33,000.00 39,420.00 39,620.10 200.00 (200.10) 100.51 Total Dept 000 907,489.00 917,281.00 916,704.47 2,306.12 576.53 99.94							,	
Total Dept 000 907,489.00 917,281.00 916,704.47 2,306.12 576.53 99.94								
	CIGINIO & OTHER DO	0.11 000.010	55,000.00	55,420.00	55,020.10	200.00	(200.10)	100.01
	Total Dent 000		907 499 00	017 201 00	916 704 47	2 206 12	576 50	99 94
TOTAL REVENUES 907,489.00 917,281.00 916,704.47 2,306.12 576.53 99.94	TOTAL Dept 000		307 , 403.00	911,201.00	910, 104.41	2,300.12	570.55	22.24
	TOTAL REVENUES	-	907,489.00	917,281.00	916,704.47	2,306.12	576.53	99.94

Expenditures

07/08/2022 03:11 PM

User: GBELL

DB: Northville

REVENUE AND EXPENDITURE REPORT FOR CITY OF NORTHVILLE

Page: 2/4

PERIOD ENDING 06/30/2022

% Fiscal Year Completed: 100.00

JUNE BENCHMARK 100%

		JUNE BENCH	MARK 1006				
GL NUMBER	DESCRIPTION	2021-22 ORIGINAL BUDGET	2021-22 AMENDED BUDGET	YTD BALANCE 06/30/2022 NORM (ABNORM)	ACTIVITY FOR MONTH 06/30/22 INCR (DECR)	AVAILABLE BALANCE NORM (ABNORM)	% BDGT USED
Fund 248 - DOWNTON	WN DEVELOPMENT AUTHORITY						
Expenditures							
Dept 573 - DPW SEI	RVICES						
248-573-706.000	WAGES - REGULAR FULL TIME	13,740.00	9,000.00	7,674.39	537.79	1,325.61	85.27
248-573-707.000	WAGES - REGULAR OVERTIME	1,185.00	250.00	116.68	0.00	133.32	46.67
248-573-725.000	FRINGE BENEFITS	14,595.00	8,000.00	6,451.42	558.33	1,548.58	80.64
248-573-801.020	AUTOMOTIVE SERVICE	500.00	525.00	382.56	0.00	142.44	72.87
248-573-943.000	EQUIPMENT RENTAL - CITY	10,215.00	10,415.00	9,852.56	277.96	562.44	94.60
Total Dept 573 - 1	DPW SERVICES	40,235.00	28,190.00	24,477.61	1,374.08	3,712.39	86.83
Dept 741 - DESIGN	COMMITTEE						
248-741-706.000	WAGES - REGULAR FULL TIME	17,590.00	17,635.00	17,682.77	1,857.41	(47.77)	100.27
248-741-707.000	WAGES - REGULAR OVERTIME	0.00	90.00	90.00	0.00	0.00	100.00
248-741-709.000	WAGES - PART TIME	55,960.00	52,850.00	53,810.19	12,691.03	(960.19)	101.82
248-741-725.000	FRINGE BENEFITS	11,525.00	12,300.00	12,167.98	1,942.01	132.02	98.93
248-741-726.000	SUPPLIES	575.00	500.00	917.79	496.67	(417.79)	183.56
248-741-775.200	DOWNTOWN MATERIALS	20,400.00	23,845.00	23,529.73	0.00	315.27	98.68
248-741-775.210	SOCIAL DISTRICT EXPENDITURES	0.00	4,260.00	2,714.02	1,677.25	1,545.98	63.71
248-741-775.900	FUEL & OIL	400.00	850.00	822.15	126.95	27.85	96.72
248-741-801.000	CONTRACTUAL SERVICES	25,930.00	25,990.00	21,225.44	1,033.04	4,764.56	81.67
248-741-801.160	RESTROOM PROGRAM	4,000.00	4,000.00	3,265.17	283.67	734.83	81.63
248-741-920.010 248-741-920.020	ELECTRIC POWER NATURAL GAS	5,390.00 8,250.00	4,390.00 18,450.00	3,691.88 18,454.58	63.47 106.63	698.12 (4.58)	84.10 100.02
248-741-920.030	WATER & SEWER SERVICE	8,860.00	2,355.00	2,355.98	304.77	(0.98)	100.02
248-741-938.120	LANDSCAPE MAINTENANCE	32,310.00	32,310.00	24,712.32	6,584.90	7,597.68	76.49
248-741-938.160	BRICK REPAIR & MAINTENANCE	2,000.00	1,500.00	0.00	0.00	1,500.00	0.00
248-741-962.500	VEHICLE INSURANCE	400.00	406.00	406.00	0.00	0.00	100.00
248-741-976.010	STREET FURNISHINGS	10,700.00	5,380.00	5,380.00	4,000.00	0.00	100.00
248-741-995.405	O/T TO PUBLIC IMPROVEMENT FUND	0.00	3,060.00	3,059.73	0.00	0.27	99.99
Total Dept 741 - 1	DESIGN COMMITTEE	204,290.00	210,171.00	194,285.73	31,167.80	15,885.27	92.44
Dept 742 - MARKET	ING COMMITTEE						
248-742-706.000	WAGES - REGULAR FULL TIME	17,590.00	17,635.00	17,682.71	1,857.38	(47.71)	100.27
248-742-709.000	WAGES - PART TIME	14,595.00	16,000.00	15,938.14	1,890.84	61.86	99.61
248-742-725.000	FRINGE BENEFITS	8,125.00	8,430.00	8,340.78	891.11	89.22	98.94
248-742-726.000	SUPPLIES	100.00	0.00	0.00	0.00	0.00	0.00
248-742-801.000	CONTRACTUAL SERVICES	60,000.00	48,365.00	40,925.00	2,502.00	7,440.00	84.62
248-742-801.340	WEB SITE MAINTENANCE	900.00	1,355.00	953.14	56.99	401.86	70.34
248-742-955.160	DOWNTOWN PROGRAMMING & PROMOTION	50,000.00	44,300.00	39,492.16	400.00	4,807.84	89.15
248-742-955.190	BUSINESS RETENTION PROGRAM	750.00	2,750.00	491.00	491.00	2,259.00	17.85
Total Dept 742 - I	MARKETING COMMITTEE	152,060.00	138,835.00	123,822.93	8,089.32	15,012.07	89.19
Dept 743 - PARKING	G COMMITTEE						
248-743-706.000	WAGES - REGULAR FULL TIME	8,795.00	8,820.00	8,841.63	928.73	(21.63)	100.25
248-743-709.000	WAGES - PART TIME	1,460.00	1,600.00	1,593.89	189.08	6.11	99.62
	FRINGE BENEFITS	3,610.00	3,690.00	3,678.34	387.14	11.66	99.68
248-743-725.000				46.58	23.29	(46.58)	100.00
248-743-725.000	SUPPLIES	50.00	0.00	40.30	23.23	(40.30)	_ 00.00
	SUPPLIES O/T TO GENERAL FUND	50.00 50,000.00	50,000.00	50,000.00	0.00	0.00	100.00

3

07/08/2022 03:11 PM

User: GBELL

DB: Northville

REVENUE AND EXPENDITURE REPORT FOR CITY OF NORTHVILLE

Page: 3/4

PERIOD ENDING 06/30/2022

% Fiscal Year Completed: 100.00

JUNE BENCHMARK 100%

		CONE BENCH	1111111 1000				
		2021-22		YTD BALANCE	ACTIVITY FOR	AVAILABLE	
		ORIGINAL	2021-22	06/30/2022	MONTH 06/30/22	BALANCE	% BDGT
GL NUMBER	DESCRIPTION	BUDGET	AMENDED BUDGET	NORM (ABNORM)	INCR (DECR)	NORM (ABNORM)	USED
Fund 248 - DOWNTO	WN DEVELOPMENT AUTHORITY						-
Expenditures	WIN DEVELORIENT MOTHORITI						
-	DARKING CONSTRUCT	104 015 00	160 010 00	160 060 44	1 500 04	(50.44)	100 00
Total Dept /43 -	PARKING COMMITTEE	184,815.00	160,010.00	160,060.44	1,528.24	(50.44)	100.03
Dent 744 - ORGANI	ZATIONAL COMMITTEE						
=		31 000 00	22 105 00	22 102 00	2 221 02	1 11	99.99
248-744-706.000	WAGES - REGULAR FULL TIME	21,990.00	22,105.00	22,103.89	2,321.82	1.11	
248-744-709.000	WAGES - PART TIME	28,100.00	26,300.00	26,017.00	3,343.41	283.00	98.92
248-744-725.000	FRINGE BENEFITS	9,305.00	11,115.00	11,086.43	1,217.54	28.57	99.74
248-744-726.000	SUPPLIES	850.00	2,450.00	2,233.72	0.00	216.28	91.17
248-744-730.000	POSTAGE	100.00	50.00	31.80	0.00	18.20	63.60
248-744-731.000	PUBLICATIONS	65.00	(3.00)	(3.00)	0.00	0.00	100.00
248-744-801.190	TECHNOLOGY SUPPORT & SERVICES	4,435.00	5,315.00	5,021.31	355.90	293.69	94.47
248-744-802.010	LEGAL SERVICES - GENERAL	3,500.00	8,225.00	7,977.50	731.00	247.50	96.99
248-744-805.000	AUDITING SERVICES	5,105.00	5,105.00	5,104.00	0.00	1.00	99.98
248-744-900.000	PRINTING & PUBLISHING	1,315.00	925.00	918.96	149.92	6.04	99.35
248-744-920.000	UTILITIES	1,420.00	1,295.00	1,295.64	107.97	(0.64)	100.05
248-744-958.000	MEMBERSHIP & DUES	1,395.00	1,395.00	1,395.00	0.00	0.00	100.00
248-744-960.000	EDUCATION & TRAINING	850.00	140.00	139.99	0.00	0.01	99.99
248-744-962.000	LIABILITY & PROPERTY INSURANCE PREMIUM	6,280.00	3,838.00	3,838.00	0.00	0.00	100.00
248-744-962.010	INSURANCE - SPECIAL EVENTS POLICY	0.00	1,662.00	1,661.82	0.00	0.18	99.99
248-744-965.000	OVERHEAD - ADMIN & RECORDS	12,960.00	12,960.00	12,960.00	0.00	0.00	100.00
240 /44 903:000	OVERNEDE REFIER & RECORDS	12,500.00	12,000.00	12,300.00	0.00	0.00	100.00
Total Dept 744 -	ORGANIZATIONAL COMMITTEE	97,670.00	102,877.00	101,782.06	8,227.56	1,094.94	98.94
Dept 745 - ECONOM	IIC DEVELOPMENT COMMITTEE						
248-745-706.000	WAGES - REGULAR FULL TIME	21,990.00	22,045.00	22 , 102.78	2,321.64	(57.78)	100.26
248-745-709.000	WAGES - PART TIME	2,920.00	3,220.00	3,187.57	378.16	32.43	98.99
248-745-725.000	FRINGE BENEFITS	8,970.00	9,175.00	9,133.96	960.63	41.04	99.55
248-745-726.000	SUPPLIES	150.00	0.00	0.00	0.00	0.00	0.00
248-745-801.000	CONTRACTUAL SERVICES	0.00	3,000.00	2,460.00	1,550.00	540.00	82.00
248-745-803.200	PLANNING & DESIGN STUDIES	0.00	15,000.00	10,000.00	0.00	5,000.00	66.67
248-745-955.190	BUSINESS RETENTION PROGRAM	500.00	0.00	0.00	0.00	0.00	0.00
Total Dept 745 -	ECONOMIC DEVELOPMENT COMMITTEE	34,530.00	52,440.00	46,884.31	5,210.43	5,555.69	89.41
Dept 906 - DEBT S		174 (05 00	174 (05 00	174 COE OO	0.00	0.00	100 00
248-906-995.303	O/T TO DEBT SERVICE FUND	174,685.00	174,685.00	174,685.00	0.00	0.00	100.00
Total Dept 906 -	DEBT SERVICE	174,685.00	174,685.00	174,685.00	0.00	0.00	100.00
Dept 999 - RESERV							
248-999-999.000	UNALLOCATED RESERVE	19,204.00	50,073.00	0.00	0.00	50,073.00	0.00
	<u> </u>						
Total Dept 999 -	RESERVE ACCOUNTS	19,204.00	50,073.00	0.00	0.00	50,073.00	0.00
TOTAL EXPENDITURE		907,489.00	917,281.00	825,998.08	55,597.43	91,282.92	90.05
		33., 103.00	31.,201.00	020, 330.00	33,337.13	31,202.32	30.00
Fund 248 - DOWNTO	WN DEVELOPMENT AUTHORITY:						
TOTAL REVENUES		907,489.00	917,281.00	916,704.47	2,306.12	576.53	99.94
TOTAL EXPENDITURE	g	907,489.00	917,281.00	825,998.08	55,597.43	91,282.92	90.05
TOTAL EXPENDITORE	טו	907,489.00		043,330.08	00,091.40	J1, 404. J4	30.03
		7					

07/08/2022 08:49 AM

User: jhowlin DB: Northville

INVOICE GL DISTRIBUTION REPORT FOR CITY OF NORTHVILLE

POST DATES 06/01/2022 - 06/30/2022

Attachment 4.b

BOTH JOURNALIZED AND UNJOURNALIZED BOTH OPEN AND PAID

GL Number	Invoice Line Desc	BOTH OPEN AND P. Vendor	Invoice Description	Amount	Check #
Fund 248 DOWNTOWN DEVELOPM	MENT AUTHORITY				
Dept 000	OUTDOOR DINING/RETAIL PERMIT FEE	CONTROL OF MICHICAN	IINGLATMED DDODEDVY 2022	220.00	E00403
248-000-490.100 248-000-665.500	INVESTMENT ADVISORY FEES	STATE OF MICHIGAN ROBINSON CAPITAL MANAGEME	UNCLAIMED PROPERYY 2022	339.00 38.45	500483 118334
240 000 003.300	INVESTMENT ADVISORT FEES	NODINSON CALITAL MANAGEME			110334
		Total For Dept 000		377.45	
Dept 741 DESIGN COMMITTEE			00574760	40.40	440055
248-741-726.000	SUPPLIES	OFFICE DEPOT	28571763 CLEANER, FIRST AID, OFFICE SUF	19.19	118265
248-741-726.000	SUPPLIES	HOME DEPOT CREDIT SERVICE		417.40 60.08	118403
248-741-726.000 248-741-775.210	SUPPLIES SOCIAL DISTRICT EXPENDITURES	OFFICE DEPOT JESSICA HOWLIN	28571763 CHAIR MAT, COFFEE, KLEENEX SANDBAGS	8.55	118365 118344
248-741-775.210	SOCIAL DISTRICT EXPENDITURES SOCIAL DISTRICT EXPENDITURES	LORI WARD	REIMBURSE SOCIAL DISTRICT GAMES	233.19	118305
248-741-775.210	SOCIAL DISTRICT EXPENDITURES	LORI WARD	SOCIAL DISTRICT GAMES REIMBURSE	114.46	118305
248-741-775.210	SOCIAL DISTRICT EXPENDITURES	LORI WARD	SOCIAL DISTRICT GAMES REIMBURSE	233.19	118305
248-741-775.210	SOCIAL DISTRICT EXPENDITURES	LORI WARD	REIMBURSE CORNHOLE GAME	1,057.88	118305
248-741-775.210	SOCIAL DISTRICT EXPENDITURES	OFFICE DEPOT	28571763 PAPER, LABELS, GLOVES	29.98	118365
248-741-801.000	CONTRACTUAL SERVICES		C SECURITY SYSTEM CAMERA SOFTWARE AGREEME	78.16	118339
248-741-801.000	CONTRACTUAL SERVICES	CLEAR RATE COMMUNICATION		299.00	500480
248-741-801.000	CONTRACTUAL SERVICES	SHERWIN WILLIAMS - CANTON		132.00	118314
248-741-801.000	CONTRACTUAL SERVICES	HOME DEPOT CREDIT SERVICE		523.88	118403
248-741-801.160	RESTROOM PROGRAM	JOHN'S SANITATION	MONTHLY PORTA POTTY RENTAL	283.67	118400
248-741-920.010	8671921 - 127 E MAIN - CC	DTE ENERGY	ELECTRIC CHARGES 5/17/22 - 6/15/22	63.47	118388
248-741-920.020	NATURAL GAS	CONSUMERS ENERGY	GAS USAGE 5/3/22 - 6/2/22	106.63	500481
248-741-938.120	LANDSCAPE MAINTENANCE	BEGONIA BROTHERS	LANDSCAPE - FLOWERS/MULCH	5,879.00	118395
248-741-938.120	LANDSCAPE MAINTENANCE	HOME DEPOT CREDIT SERVICE		705.90	118403
248-741-976.010	STREET FURNISHINGS	THE I.T. VERDIN COMPANY		4,000.00	118361
248-741-976.010	STREET FURNISHINGS	HERWIG LIGHTING	REPLACEMENT LIGHT POLES/LANTERNS	22,131.00	118377
		Total For Dept 741 DESIGN		36,376.63	
Dept 742 MARKETING COMMITT	PRE	-		,	
248-742-801.000	CONTRACTUAL SERVICES	SARAH KENNEDY	NORTHVILLE TODAY AD & GRAPHICS FOR DANC	910.00	118317
248-742-801.000	CONTRACTUAL SERVICES	COMMUNITY PUBLISHING &MAR		550.00	118322
248-742-801.000	CONTRACTUAL SERVICES	COBB COMMUNICATIONS, INC		300.00	118337
248-742-801.000	CONTRACTUAL SERVICES	JEANNE A. MICALLEF	MONTHLY PR RETAINER - JULY	2,000.00	118368
248-742-801.000	CONTRACTUAL SERVICES	KIMPRINT INC	SUMMER EVENT CARDS	742.00	118369
248-742-801.340	WEB SITE MAINTENANCE	LORI WARD	REIMBURSE FEBRUARY 2022 MAILCHIMP NEWSI	56.99	118405
248-742-955.160			FSTAND RENTAL FEES - ARTS & ACTS FESTIVA	400.00	118442
248-742-955.190	BUSINESS RETENTION PROGRAM	KIMPRINT INC	2022 RESTAURANT GUIDES	491.00	118369
		Total For Dept 742 MARKET	TING COMMITTEE	5,449.99	
Dept 743 PARKING COMMITTEE 248-743-726.000	SUPPLIES	JACOB ARENZ	CADY DECK STORAGE ROOM KEYS FOR SEASON?	23.29	118448
		Total For Dept 743 PARKIN	IG COMMITTEE	23.29	
Dept 744 ORGANIZATIONAL CO	NMT THE E	rocar for bope / 13 finders	O COMMITTEE	23.23	
	TECHNOLOGY SUPPORT & SERVICES	VC3 INC	2FA RENEWAL	39.00	118141
248-744-801.190 248-744-801.190	TECHNOLOGY SUPPORT & SERVICES		SWIFI SUPPORT/SERVICE DDA OFFICE	225.00	118343
248-744-801.190	TECHNOLOGY SUPPORT & SERVICES	COMCAST CORPORATION	DDA OFFICE WIFI	91.90	118380
248-744-802.010	LEGAL SERVICES - GENERAL		CLEGAL FEES - REAL ESTATE MAY 2022 (4.65	576.00	118325
248-744-802.010	LEGAL SERVICES - GENERAL	ADKISON, NEED & ALLEN PLI		155.00	118420
248-744-920.000	UTILITIES - GENERAL	CLEAR RATE COMMUNICATIONS		32.97	500480
210 133 920.000	01101110	Total For Dept 744 ORGANI		1,119.87	300400
D	(T)	TOTAL FOR DEPT 144 ORGANI	CALLONAL COMMILITED	1,119.8/	
Dept 745 ECONOMIC DEVELOPM 248-745-801.000	MENT COMMITTEE CONTRACTUAL SERVICES	CARLISLE-WORTMAN ASSOCIAT	TE CHIDEEL CI VOIIDE CIIDIAEA	1,550.00	118298
740 .147-00T*000	CONTUNCTONT SEVATORS	CVIVITATE-MOVIMMN W990CIUJ	TOINEEL CHOOONE SONVEL	1,330.00	110298

5

DOWNTOWN DEVELOPMENT AUTHORITY Meeting of the DDA Board of Directors June 21, 2022

The June meeting of the DDA Board was called to order at 8:01 am.

ROLL CALL

Present: Mayor Brian Turnbull, DJ Boyd, Margene Buckhave, Mike Jaafar, Jim Long,

Ryan McKindles, Shawn Riley, Mary Starring

Absent: Aaron Cozart, Greg Presley, Greg Richards

Also Present: Lori Ward/DDA Executive Director, Jeri Johnson/DDA Marketing &

Communications Director, Jessica Howlin/DDA Marketing & Administrative

Assistant, Fred Sheill/Resident, Barbara Morowski-Browne/City Council

AUDIENCE COMMENTS

None

APPROVAL OF AGENDA AND CONSENT AGENDA

Long said that he was out of town for the May 17th Board Meeting and had a phone conversation with Shawn Riley regarding the street closures. Long wanted to clarify that his position has always been to reopen Center Street and have Main Street remain closed seasonally.

Motion by Turnbull, seconded by Starring, to approve the agenda and consent agenda. **Motion carries.**

DOWNTOWN STREET CLOSURE UPDATE

Ward said at the City Council meeting on June 6th, DDA staff presented the DDA recommendation to reopen Center St. as efficiently and as soon as possible and keep Main St. closed per the current agreement. City Council deliberated and ultimately confirmed the original action to keep both streets closed until November 1st. Council requested additional information including crash data, traffic counts, Act 51 funding impacts and financial impacts, among other items. City staff members are compiling the information for Council to review at the meeting on July 5th.

Ward added that Act 51 funding is road funding and is lost if the roads continue to be closed. Ward said the funds are based on road footage and type of road, such as if it is county or city maintained. Council will review the information requested and provide a recommendation for the path forward on long-term closures. Ward said that at the last DDA meeting it was

recommended that the current EDC act as the Advisory Committee. There has been strong interest from downtown business owners including DDA Board Member Margene Buckhave, and merchants Derek Blair and Will Hundley, to also join this advisory committee. It is recommended that EDC members and the merchants listed above serve as the Advisory Committee to work with a design firm to address road closure issues.

Motion by Boyd, seconded by Starring, to establish an Advisory Committee consisting of the Economic Development Committee and including Buckhave, Blair and Hundley, with a work product deadline of September 15, 2022 in order for the DDA to take appropriate action in advance of the October 17, 2022 DDA Board Meeting. **Motion carries.**

PURCHASE OF REPLACEMENT LIGHTING FIXTURES

Ward said there are a number of poles and light heads that need to be replaced. There are currently five that are completely missing from the downtown due to being damaged by accidents or wear/rusting over time. The Executive Committee also suggested keeping a small extra inventory of poles given the rising cost of metal. This year the cost of each pole and luminaire is approximately \$556 more per light fixture than the last order that was placed in 2020. DDA staff is recommending the purchase of 7 poles and 4 luminaires from Herwig, for a total of \$22,131 and a not to exceed shipping amount of \$1,400. Long asked if the replacements will include the missing light pole behind Long Plumbing. Ward confirmed that is one of the fixtures to be replaced. **Motion by Long, seconded by McKindles,** to follow staff recommendation of purchase light poles and luminaires for \$22,131 with added shipping costs not to exceed \$1,400. **Motion carries.**

PURCHASE OF DECORATIVE BOLLARDS FOR COMERICA COMMUNITY CONNECTION

Ward said someone hit an illuminated bollard at the north end of the Comerica Community Connection. The purchase invoice includes two bollards, one to replace the broken one and another in the event an extra is needed in the future. Long asked if the DDA could file an insurance claim. Ward said there is a \$1,000 deductible and the city is working to file a claim, which will offset some of the replacement cost. **Motion by McKindles, seconded by Boyd,** to purchase two illuminated bollards. **Motion carries.**

COMMITTEE INFORMATION AND UPDATES

- a. Design Committee: No report.
- b. Marketing Committee: Riley said the group continues to meet monthly with non-profits to discuss events and joint projects. Johnson said there is a new event called Dancin' in the Ville. The DDA office printed event cards which includes the dance event and concert series for June, July and August. There will be another one printed for September and October events. Turnbull added that he heard positive feedback on the dance event.
- c. Parking Committee: No report.

- d. Organizational Committee: No report.
- e. Economic Development Committee: No report.
- f. Sustainability Committee: No report.

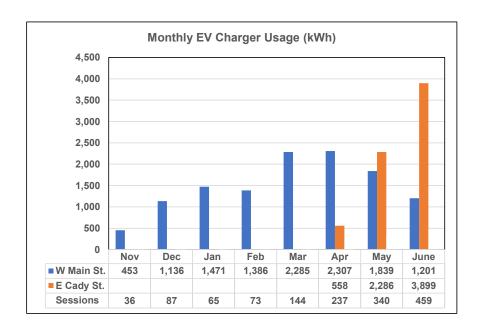
Motion by Turnbull, seconded by McKindles to adjourn the DDA Board meeting. Motion carried unanimously.

Meeting adjourned at 8:45 am.

Respectfully submitted, Jessica Howlin, Marketing & Administrative Assistant Northville DDA

Northville, Michigan W Main St. & E Cady St. Parking Deck

SITE USAGE



TRAFFIC DATA

Avg. kWh per Day	Avg. Visits per Day
170.0	15.3
Gas Saved (gal) ¹²	CO2 Eliminated (lbs) ³
743.0	14,562.4

Assumptions:

- 1. 3.7 miles per kWh based on Tesla, BMW and Chevy driving data
- 2. 25.4 miles per gallon based on USDOT data
- 3. 19.6 pounds of CO2 per gallon of gas based on EPA estimates



To: Pat Sullivan, City Manager

Lori Ward, DDA Director From:

Subject: Cost for Street Closures

July 14, 2022 Date:

Background:

Over the past 2 years, the DDA/City extended the duration of the street closures 2 times. In December of 2021, the DDA recommended and the City Council approved the extension of the street closures through November 1, 2022. This provided the DDA/City opportunity to view the actual use of the structures through all 4 seasons and determine if there was a need for the streets to remain closed. This past winter, there was a noticeable decline in the use of the outdoor structures and spaces when patrons could select to sit inside in a heated space.

In addition to observing the use of the closed streets, the DDA/City also conducted a street closure survey on the subject to gather more input. In April, working in conjunction with City's Planners, Carlisle Wortman, the DDA administered a survey on whether to continue to keep the streets closed to vehicular traffic or reopen them. The survey closed on May 2nd and over 4,000 surveys were completed and roughly 2,000 comments were received on the issue. The DDA/City then together hosted a Town Hall meeting in early May to share the survey results and to listen to comments from the community. In addition to the DDA Board members, City Council members and City staff that attended the meeting, approximately 30 people participated in the meeting in person and 40 via zoom.

The survey results provided at the Town Hall meeting showed that 74% of those surveyed felt that the street closures should continue in some form. In June 2022, City Council voted to keep both streets closed until the original date of November 7th and to utilize the time until then to review more information and develop a plan for the downtown after November 7th.

Several members of City Council requested that additional information be provided to assist in the decision-making process. The information requested includes crash data, traffic counts, Act 51 funding impact, financial impacts, and other items. City staff members are compiling the information for the August 1st meeting. The DDA was asked to compile information on the cost of maintaining the road closures.

Once the decision on a long-term plan is made by the City Council, the DDA's newly appointed Advisory Committee can meet to advise the DDA on operational and design issues surrounding the downtown plan. The recommendation at the last DDA Board meeting was to utilize the existing EDC as the Advisory Committee with the addition of several downtown merchants. DDA staff is working on an RFP for professional design services. Once a decision on whether to continue to keep the streets closed past November 1st is made, the DDA will issue the RFP to select a design firm. In the interim, the Advisory Committee can begin work on non-design related issues.

Budget:

The increased costs associated with the street closures are largely related to labor and equipment. The DDA is responsible for wiping down tables, taking out garbage, weeding, watering. maintenance and general care of the downtown. Previously the DDA provided Groundskeeping services seasonally from May 1st through Labor Day and was assisted before May and after September from DPW. The DDA's budget for 3 seasonal employees for the summer was approximately \$18,000. Trash removal was/is provided by DPW M – F mornings.

Since the Pandemic, the DDA has been providing increased groundskeeping due to the street closures. More maintenance and upkeep come with the increased use of Downtown. In addition, the DDA now provides year-round garbage pickup on Friday nights, Saturday mornings, Saturday night and Sunday afternoon. The cost of the year-round coverage for groundskeeping and trash removal is budgeted this year at \$65,000. In addition to the personnel costs of maintaining the Social District, the DDA has purchased equipment including a ladder, chain saws, leaf blowers, power washers and other equipment used daily to provide downtown maintenance.

The DDA has also more than doubled its budget for live music, sponsoring performances each Friday and Saturday nights May – November. Previously the DDA budgeted \$7,374 towards Wednesday and Friday concerts when the concerts were managed by the Chamber of Commerce prior to Covid. In the DDA's 2022-23 budget, the DDA has budgeted \$29,100 with almost all of the funds coming from outside sponsors. The DDA has worked hard to identify additional sponsors to minimize the impact of the increase on the overall budget. The DDA has increased activities in the downtown this past year by extending the concert series to include 44 concerts and hosting two new events – A Holiday to Remember and the Chillin' in the Ville a chili cookoff. The cost of these additional events was approximately \$7,000. Special event insurance has increased by \$1,000 to cover the year-round events. Additional table and chairs have been added to the downtown to increase the seating capacity. A table and 4 chairs cost the DDA approximately \$700 per set. The DDA purchased 8 new sets to provide additional outdoor seating in the Social District area. The DDA has also purchased additional street banners, trash receptacles and games.

Currently, many of the downtown restaurants and retailers are utilizing electricity from the City street lights or raised planter beds to run outdoor lighting at no charge. Going forward, the Advisory Committee will discuss the use of electricity and make a recommendation to the DDA/City on how to charge for this, and other services.

Should the street(s) remain closed, funding would need to be identified to implement the physical improvements to the downtown which could include more substantial/permanent solutions to the barricades, installation of overhead lighting, utility upgrades, storage of DDA structures, additional site furnishings, and increased programming.

Bollards to secure each end of the closed streets have been estimated at \$60,000 for movable bollards per street end. Tivoli overhead lighting has been estimated at \$25,000 per street for a total of \$50,000. This would require easements from each property owner to provide an overhead attachment to the buildings. New fire pits, repairs and upgrades to the Stage and Pavilion area, and other improvements will all be considered should the streets remain closed.

The DDA has been asked to explore the expansion of the DDA's Social District to include restaurants adjacent to the current Social District. This could include Great White Buffalo Brewing Company, Lava Grill, The Garage, Northville Sports Den, and Tirami Su. With the addition of more restaurants to the Social District, DDA support for cleanup and trash removal will increase. We anticipate that this could add another hour to all of the weekend shifts for the DDA groundskeepers or roughly \$4,000 annually. Additional banners, signage, trash receptacles, and print material would also need to be provided to educate users of the Social District requirements. The estimate for these amenities is \$2,500.

Item	Pre Covid Cost	Present Cost
Groundskeeping	\$18,000	\$65,000
Music	\$13,500	\$29,100
Addition of Special Events	\$0	\$7,000
Special Event Insurance	\$5,495	\$6,450
Tables and Chairs	\$0	\$5,500
Expanded Social District		\$2,500
Labor for expanded Social District		\$4,000

Please let me know if the DDA can provide additional information.

Accepting Volunteer Applications for Downtown Citizen's District Council

Northville City Council is accepting applications for qualified volunteers interested in being considered to serve on the Citizen's District Council (CDC). A CDC is required when a community has 100 or more residents living within its DDA boundaries (See map on back.) and the community wishes to modify its DDA boundaries or make a text amendment to its Development Plan.

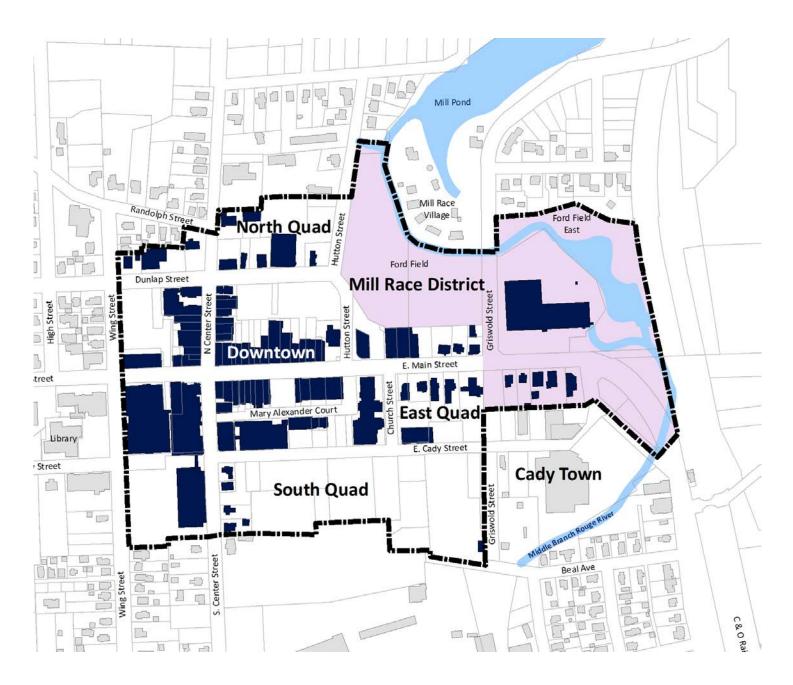
A proposal for the redevelopment of the Northville Downs site is being reviewed by the Northville Planning Commission and will then go to the City Council for review. The project *may* or *may* not require changes to the DDA boundaries or a text amendment to the DDA's Development Plan. By state statute, Public Act 57 of 2018 requires that the CDC be established for at least 90 days prior to holding any hearings on the issue. In order to not delay the project further, the CDC is being established now to be ready, should the need arise. The CDC will meet approximately 2-3 times to provide input. If it is determined that no changes to the DDA boundaries or the Development are required, the CDC may be dissolved.

The CDC is established by the City of Northville and is required to have a minimum of 9 members. Members are required to be at least 18 years of age and reside within the DDA boundaries. The CDC is also required to be representative of the DDA district.

For more information on the CDC, contact Lori Ward, DDA Director at 248-349-0345 or lward@ci.northville.mi.us.

The application is available on the <u>City website</u>. To be considered, applications must be submitted by July 25, 2022.

Posted 7/6/2022



CDC members must live within the boundaries designated above.

Northville Downs Central Park: Public Use Analysis



Contents

Team Members

Study Group Focus

Public Space Research

Purpose of Space

Uses & Activities

Evaluation

Recommendations

Q&A/Next Steps

Appendix



Sub Team Members

- ♦ Kathy Spillane, Sustainability Team/Chairperson
- ♦ Thom Barry, Planning Commissioner
- ♦ John Carter, City Council
- ♦ Mark Gasche, Director, Northville Parks & Recreation
- Dave Gutman, Chairman, Sustainability Team
- ♦ Bob Hoida, Principal, OX Studio
- ♦ AnnaMaryLee Vollick, Planning Commissioner
- Lori Ward, Director DDA



Study Group Focus

- ☐ Better understand the original proposed design, scope of work, and use intentions of Developer
- Provide a list of preliminary issues and opportunities
- ☐ Work with the City, DDA, Parks & Recreation to better understand:
 - Preliminary project, operation and maintenance costs of proposed spaces and activities
 - Operational management options and responsibilities of involved parties



"Central Park" Space Could Achieve the Following ...



- Serve as a space for gathering/socializing
- ☐ Provide a sense of ownership and use for all residents
- ☐ Integrate and connect Northville neighborhoods
- Relieve potential future burden on Town Square
- Meet current and future needs



Evaluation: Uses & Activities



- ☐ Reviewed more than 20 events that currently occur in the City of Northville
- ☐ Gathered data on sponsors, timing, physical requirements
- ☐ Assessed feasibility of locating events in Central Park

- ☐ Central Park not necessary for most currently scheduled events
- ☐ Music and movie events were considered feasible









Analysis of Existing Events



Event (Include description if not intuitive)	Sponsor	Month & Days of Week	Event Time Span	Revenue Source?	Physical Space Requirements	Other	Is Central Park Feasible? Why/Why Not?
Farmers' Market	Chamber of Commerce	May – October Thursdays	8 am – 3pm	Funding for Chamber	Vendor parking close to vendor display area	Unloading, set up occurs at 4 am. Noise disturbance to residential areas.	No. Not enough hard surface and parking.
Northville Spring Carnival	Chamber of Commerce	June: 1 weekend TH - SU	Th 4-10 Fri 4-11 Sat 12-11 Sun 1-9	Significant	>1 acre hard surface	Not strategic to City of Northville	No. Not enough hard surface and parking.
Wines of the World	Mill Race Village	June	6-9 pm	Fundraiser for MRV			No, NHS will want to showcase MRV
Music on Main & Center	DDA	June through October	F and S from 7-9 pm	Outside sponsors some DDA support	Stage & restrooms, sound system	F on Main and S on Center Street	No. DDA would not want to relocate the music from Downtown
Northville Senior Fest	Parks & Recreation	June – 2 nd Wed.	10 am – 3 pm	Revenue for NPR Sponsors, vendors	Northville Community Center		No, requires indoor space



Uses & Activities: Findings/Recommendations



Provide
infrastructure/
utilities for
current & future
uses

Locations for food & beverage trucks & kiosks

Furnishings
that are
harmonious
with
downtown

Consider seasonal amenities & programming

Central Park Layout

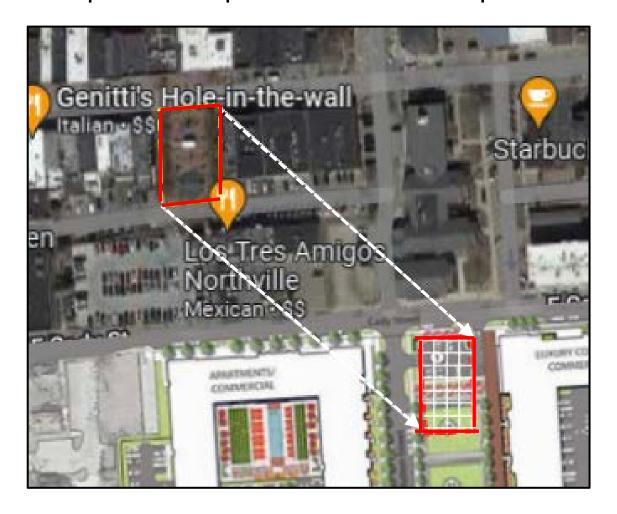




Dimensions



Comparison of park size to Town Square



Central Park Evaluation Comments



POSITIVES

- Well-placed to connect spaces to Central Business District & DDA
- Replaced north parking area with public plaza
- Some elements create a civic identity (common lighting, street banners) – this identity can be strengthened
- Southern hardscape can accommodate seating for food truck rallies

CONCERNS

- Repetitive. Outwardly oriented
- Linear promenade could be better integrated into the design
- Lacks variety of gathering space types and scale (sunny/shady, large scale/intimate)
- Lacks adequate hardscape for flexibility of uses
- Safety and maintenance of steps

Evaluation: Promenade



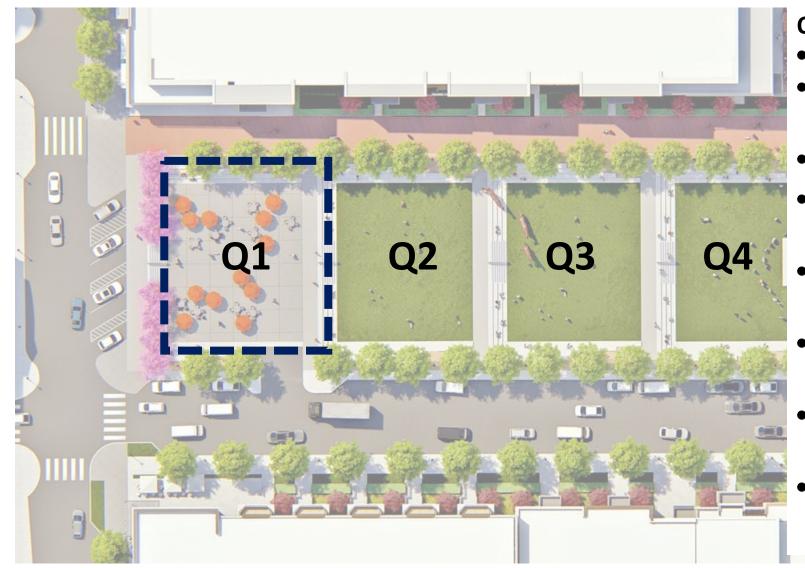


Promenade could identify as part of the park vs. private walkway...

- A. Visually connect with the park using common materiality (pavers, materials, lights etc.)
- B. Create connections to park at key locations with material flow, shapes, usage, etc.
- C. Potential integration into plaza

Recommendations



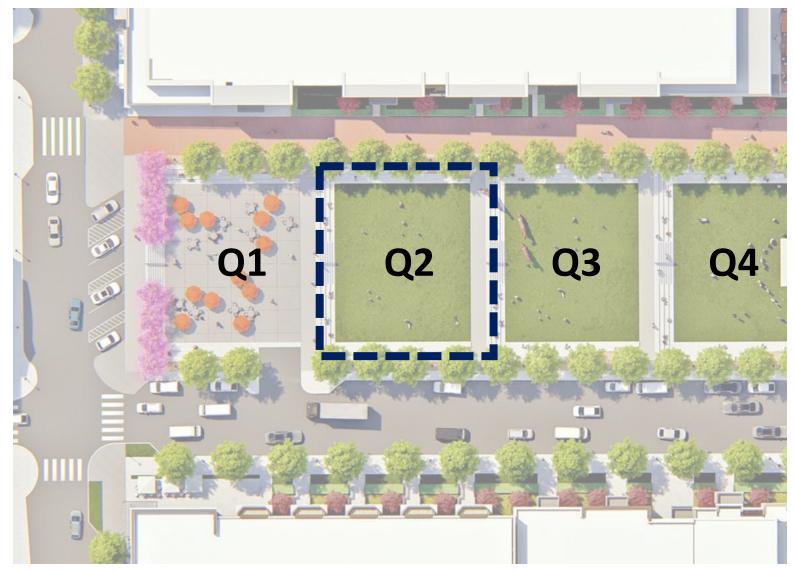


Quadrant 1

- Plaza extends public area
- Potential gateway into downtown from the development
- Include utilities for food trucks
- No need to include seating steps within this quadrant
- Include moveable seating and amenities (tables, chairs, umbrellas)
- Make adaptable for use with Q2 for larger events
- Should be of a comfortable scale for every-day use
- Consider permeable pavement/pavers

Recommendations





Quadrant 2

- Equip this space for gatherings, events or performances
- Link to Q1 for combined functions
- This space could be considered for winter activities (e.g., ice rink)
- Add hard surface/plaza area
- Include utilities (water, sewer, electric service)
- Space can be used for rows of chairs, performance style
- Perimeter seat wall makes sense here, functions as ancillary seating
- There is a need for storage space

Alternatives to Concrete Seating



Charlevoix seating area



- + Safer for children
- + Allows for lawn chair seating
- + Irrigation improves appearance
- + Increases pervious surface
- + Maintainable per Parks & Rec
- Reduces usable space in quadrant

Possible Options: Ice Rink



City of Farmington, adjacent to the Farmers' Market Structure

- Requires hard surface
- Refrigeration system
- Maintenance plan for smoothing ice
- Electrical, water
- Festoon lighting
- Public/Private partnerships



Recommendations






Quadrant 3

- Add walking paths, garden spaces, etc.
- Create a more park-like setting
- Include spaces for smaller more intimate gatherings
- This quadrant could include children's play areas
- NOTE Slide in Pavillion

Natural slopes

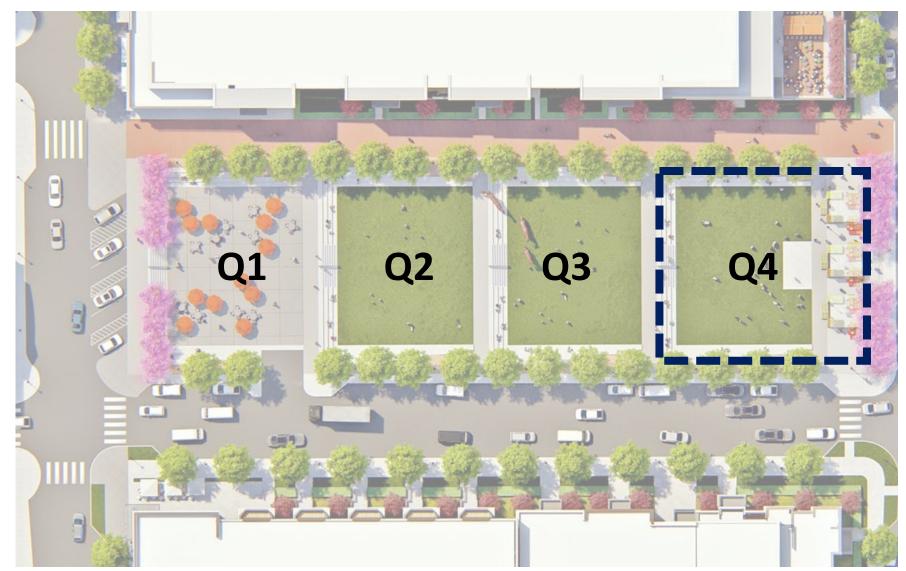




Open green space behind City Hall (adjacent to Library) gradually slopes beneath sidewalk grade

Recommendations





Quadrant 4

- Can remain as open space, (i.e., lawn)
- Stormwater detention limits future use (i.e., structures or large planting)
- South plaza can remain for small events, programming
- Equip with utilities for events, picnic tables, etc.
- Suggest elimination of seat walls and steps, create natural slopes down to lawn
- Consider adding utilities for food trucks

Creating Atmosphere







GFI receptacles located at the top of the pole



Decorative tree lighting




Festoon lighting (electric/poles)



Banners



Repurpose Northville Downs artifacts




Using landscape (versus only man-made)

Possible Options: Artwork & Exercise



Public Art



- Expensive up front, but low cost to maintain
- Benefits all year long
- Secondary seating is a positive feature

Adult Exercise Equipment



- + Moderate upkeep
- Extended use even during colder months
- + Longer duration of stay
- Apartment and condos have fitness centers

Possible Options: Water Features



Splash Pad



- Type 1. Pump recirculates water. More expensive to build, less expensive to maintain
- Type 2. Continuous water use
- Limited use (Memorial Day Labor Day)
- Noise in residential area

Fountain



- + Tranquility
- + Distinctiveness
- + Draws people in for photo opportunities
- Expensive to construct and maintain
- Chemicals
- Vandalism (Town square: Bubbles, Fish, Dye)



DOWNTOWN NORTHVILLE PR / ADVERTISING SUMMARY June 2022:

PUBLICITY:

Upcoming Press Releases:

Great White Buffalo Brewing Company opening

SOCIAL MEDIA:

- Continuing Business Spotlights every month to coincide.
- Facebook ~ Continued to maintain the page, including daily posts on business announcements and virtual events, etc.
- Instagram ~ Continued to maintain the page, including daily posts business announcements, etc.
- Twitter ~ Continued to maintain the page, including daily posts on business announcements, etc.

PAID ADVERTISING:

- Ad in June issue of The Ville
- Ad in Q2 of Northville Today (mailed week of June 6)
- Ad in Chamber Directory
- Ad in Maybury Park Map

UPCOMING PAID ADVERTISING:

PRINT:

- Quarter-page Ads in The Ville
 - We renewed contract for 12-months of 1/4-page ads.
 - o Ad theme features a new shop or restaurant owner every month
- Quarter-page Ads in Northville Today
 - o Mailed to 21,000 households
 - o O3: SKELETONS Ad (MAILED WEEK OF SEPTEMBER 19)
 - o Q4: A Holiday to Remember (MAILED WEEK OF DECEMBER 5)

Downtown is Main Center

If you've ever wanted to experience a place where you were swept away by timeless charm and a twist of modern life, then look no further than Downtown Northville.

Located in western Wayne County, Downtown Northville has everything that embodies true downtown living – unique shops, exquisite dining, and year-round entertainment.

Plan a shopping spree, a romantic dinner out, or a day with the kids in Downtown Northville. There's always something happening and something for everyone!

Upcoming Events

May

January Gnome Around Northville

February Chili'in the Ville

Annual Flower Sale

Memorial Day Celebration

May-October Farmers' Market

June-August Tunes on Tuesday Kids' Concerts

Dancin' in the Ville

June-October Music is Main & Center

June Arts and Acts Festival

Northville Carnival

Wines of the World

July Independence Day Parade

Northville Garden Walk

Sidewalk Sale

August Buy Michigan Now Festival

Northville Food & Wine Festival

SeptemberHeritage FestivalOctoberSkeletons Are Alive

Halloween Hysteria

Streets of Treats

November Hometown Lighted Parade

Greens Market

December A Holiday to Remember

Christmas in the Village

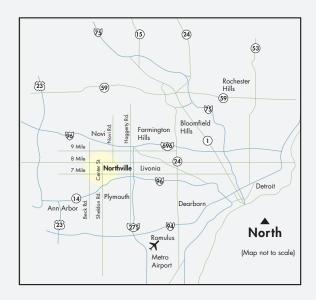
For event details visit www.downtownnorthville.com.

Stay up to date on Northville happenings on our social media.









The City of Northville can be easily accessed from M-14 and I-96 running east and west, or I-275 running north and south. The Detroit Metropolitan Airport is situated 17 miles south of Northville. Lansing, Michigan's capital city, is located 50 miles directly west of Northville.

Walking Map and Guide Courtesy of:



Northville Downtown Development Authority

215 West Main Street, Northville, MI 48167 248-349-0345 • downtownnorthville.com



Community is Main Center











Art Galleries		Rebecca's Michigan Store, 136 N. Center	248-380-9292	Great White Buffalo Brewing Company, 101 W. Main	
Dancing Eye Gallery, 101 N. Center	248-449-7086	Spice Merchants, 134 E. Main	248-348-3344	iBalance Yoga & Juice Bar, 122 MainCentre	248-795-0006
Mod Market, 150 Mary Alexander Ct.	248-719-7619		240 340 3344	Joseph's Coney Island, 113 W. Main	248-380-6111
Northville Art House, 215 W. Cady	248-344-0497	Health, Wellness, Fitness	240 440 2002	Koji, 146 Mary Alexander Ct.	248-344-0888
Northville Gallery, 123 E. Main	248-465-9630	Abbott Family Chiropractic, 133 W. Main, Suite 110	248-449-2802	Lava Grille of Northville, 133 W. Main, Suite 201	248-938-4120
Tiffany Art Glass, 121 E. Main	248-349-2777	Bodyshop Evolution, 133 W. Main, Suite 180	248-305-8414	Le George, 124 E. Main	248-924-2016
·	240-347-2777	Centered Bodyworks, 145 N. Center, Suite A	248-425-3675	The Little Salumi, 137 E. Main	248-773-7640
Car Wash		Forever Fit Personal Training, 215 E. Main, Suite B	248-747-3037	Los Tres Amigos, 144 Mary Alexander Ct.	248-773-7945
Northville City Car Wash, 470 E. Main	248-319-0047	Healing By Touch Massage, 133 W. Main, Suite 267	313-274-2720	Lucy & The Wolf, 102 E. Main	248-308-3057
Clothing & Accessories		iBalance Yoga & Juice Bar, 122 MainCentre	248-795-0006	Mithai & Chai, 345 E. Cady	248-773-7589
Alexander's Custom Clothiers, 124 W. Main	248-349-6080	JP Fitness, 133 W. Main, Suite 279	248-328-4085	New Bangkok Cuisine, 250 N. Center	248-344-7808
Baby Baby Plus More, 153 E. Main	248-347-2229	Main St Family Chiropractic, 109 W. Main	248-735-9800	Northville Sports Den, 133 W. Main, Suite 102	248-347-5993
Dear Prudence, 119 N. Center	248-308-3814	Michigan Academy of Taekwondo, 235 E. Main	248-349-6900	Pizza Cutter, 115 E. Dunlap Street	248-348-3333
Revir, 345 E. Cady	248-773-7457	Northville Dermatology, Helene C. Dombrowski MD 215 E. Main, Suite 201	248-719-7646	Rebecca's Restaurant, 134 N. Center	248-348-2660
Studio 170, 170 E. Main	248-465-0771				
Clubs, Organizations, Non-Profits		Northville Physical Rehabilitation, 215 E. Main, Suite B	248-349-9339 248-449-9642	Starbucks Coffee, 302 E. Main	248-344-1875
American Legion, 100 W. Dunlap	248-349-1060	Northville Yoga Center, 133 W. Main, Suite 261	248-308-3542	Sweet Brew, 133 W. Main, Suite 230	248-348-9737
City of Northville Municipal Building, 215 W. Main	2100171000	Northville Yoga Room, 170 E. Main, 3rd floor		Table 5, 126 E. Main	248-305-6555
First Presbyterian Church, 200 E. Main	248-349-0911	Philip J. Mayer MD PLLC, 311 E. Main, Suite A	248-305-3336 248-449-7634	Tea Gather, 135 E. Cady	248-719-7411
Mill Race Village & Historical Society, 215 Griswold	248-348-1845	Planet Fitness, 235 E. Main		Tirami Su, 146 MainCentre	248-735-0101
New Hope Center for Grief Support, 133 W. Main, Suite 113	248-348-0115	Plymouth Physical Therapy, 133 W. Main, Suite 120	248-347-1168	Toria, 115 E. Main	248-924-3793
Northville Chamber of Commerce, 195 S. Main	248-349-7640	Proven Physical Therapy, 145 E. Cady	248-773-7540	Tuscan Café, 141 E. Main	248-305-8629
Northville Community Center & Senior Center, 303 W. Main	248-349-4140	VitaStir, 120 N. Center	248-675-8089	Salons, Spas, Beauty	
Northville Community Foundation, 195 S. Main	248-374-0200	Warehouse Pilates, 133 W. Main, Suite 248	248-773-5335	2nd Streets Hair and Tanning, 355 E. Main	248-348-5855
Northville District Library, 212 W. Cady	248-349-3020	Hobby & Craft Shops		Ajeless Health & Medical Spa, 118 MainCentre	248-465-8000
		The Bee's Knees, 149 E. Main	248-347-6718	Golden Roots Hair Studio, 201 S. Center	248-924-9374
Northville Downtown Development Authority, 215 W. Main	248-349-0345	Stampeddler Plus, 145 N. Center, Suite F	248-348-4446	The Hair Foundation, 142 N. Center	
Northville Fraternal Order of Eagles, 113 S. Center	248-349-2479	Jeweler		Just off Center Salon, 141 E. Cady	248-719-7877
Northville Masonic Temple, 106 E. Main	248-349-0313	KB Jewelers, 141 N. Center, Suite 101	248-348-3810	Kiss My Lash Eyelash Lounge, 149 N. Center, Suite 102	248-826-7698
Northville Parks & Recreation, 775 N. Center	248-349-0203	Orin Jewelers, 101 E. Main	248-349-6940	Meraki Massage Studio, 145 N. Center, Suite C	734-335-0358
Northville Police Department, 215 W. Main	248-349-5100	Music/Instruction		MI Skin Center, 133 W. Main, Suite 251	248-963-5915
Northville Post Office, 200 S. Wing	248-349-2062	Broughton Music Center, 141 N. Center, Suite 102 & 103	248-374-5596	My Salon Suite of Northville, 133 W. Main, Suite 206	248-590-0677
Northville Public Schools, 405 W. Main	248-344-3500	· ·	2100710070	Northville Nail Boutique, 103 E. Main	248-449-8890
Entertainment		Optical	240 240 4200	Salon Tre Bella V, 105 N. Center	248-305-9850
Genitti's Little Theater, 112 E. Main	248-349-0522	Paulen, Robert, O.D. & Associates, 111 Griswold	248-349-4300	Scores Haircuts, 111 E. Dunlap	248-344-4429
Marquis Theatre, 135 E. Main	248-349-8110	Urban Optiques, 133 W. Main, Suite 243	248-347-9090	Studio 170, 170 E. Main	248-465-0771
Northville Downs Race Track, 301 S. Center	248-349-1000	Pets/Accessories		Studio B, 112 W. Main	248-962-5970
Tipping Point Theatre, 361 E. Cady	248-347-0003	Celebrity Pets Co., 124 N. Center	248-344-1700	Tease Studio, 113 N. Center	248-305-9505
Gifts & Home Accessories		Pharmacy		Urban You, 191 CadyCentre, Suite 325	248-773-7349
Blackbird, 111 N. Center	248-308-3815	CVS Pharmacy, 133 E. Dunlap	248-348-2010	Specialty Shops	
Colors of the Wood, 140 N. Center	248-231-6884	Restaurants & Cafes		Adorn, 118 E. Main	248-697-5422
Dancing Eye Gallery, 101 N. Center	248-449-7086	160 Main, 160 E. Main	248-924-3007	Cobbler's Corner, 104 E. Main	248-348-6114
Design DuJour, 184 E. Main	248-308-3895	Brown Dog Barlor & Restaurant, 120 E. Main	248-675-8596	The Lace Museum, 133 W. Main, Suite 219	937-681-7219
Long Plumbing, Heating & Cooling, Kitchen & Bath Design,		Center Street Grill, 135 N. Center	248-924-3135	Michigan Cleaners, 123 E. Dunlap	248-773-5137
190 E. Main	248-349-0373	Dr Smoothie Café - Tanning, 117 E. Dunlap	248-773-5213	Simply Wine, 109 N. Center	248-380-9463
Mod Market, 150 Mary Alexander Ct.	248-719-7619	Early Bird of Northville Restaurant, 333 E. Main	248-348-1920	Spice Merchants, 134 E. Main	248-348-3344
Nest to Nest, 154 Mary Alexander Ct.	248-773-7591	Exchange Bar & Grill, 157 E. Main	248-349-1715	Sugar Lu's, 116 E. Main	248-773-7778
Northville Gallery, 123 E. Main	248-465-9630	Garage Grill & Fuel Bar, 202 W. Main	248-924-3367	Sporting Goods	
Northville Watch & Clock Shop, 132 W. Dunlap	248-349-4938	Genitti's Hole-in-the-Wall, 108 E. Main	248-349-0522	D & D Bicycle and Hockey, 121 N. Center	248-347-1511
Pear-aphernalia, 111 E. Main	248-596-1430	Great Harvest Bread Company, 139 E. Main	248-344-4404	Town & Country Bike & Boards Inc., 148 N. Center	248-349-7140
		, ,,		, , , , , , , , , , , , , , , , , , , ,	

Architecture, Design, Engineering & Planning		Cross Country Mortgage 332 E. Main, Suite 325	877-351-3400	Salvatore Prescott & Porter, 105 E. Main	248-679-8711
BB&E, 235 E. Main	248-489-9636	Edward Jones, Dan DeLano, 105 MainCentre	248-348-9815	Tiffany & Bosco, 115 N. Center Suite 204	248-924-3349
Brainchild Engineering, 215 E. Main, Suite B	248-838-3076	Executive Wealth Management, 175 CadyCentre	248-924-3129	Veramar Legal Group, 115 N. Center Suite 203	248-924-3176
Design DuJour, 184 E. Main	248-308-3895	First Merchants Bank, 201 E. Main	248-449-3700	Photography & Media Production	
Edward Postif Interiors, 107 N. Center	248-345-3426	GBBurke Home Loans, 192 E. Main	248-330-2464	CV Media, 133 W. Main, Suite 128	248-358-2828
Epiphany Kitchens, 107 N. Center, Suite A	248-697-6215	Guaranteed Rate, 137 CadyCentre	313-522-4900	Printing & Shipping	
Guidobono Building Company, 341 E. Main	248-596-1500	Herndon Insurance & Financial Services Inc.,	0.00022 .700	The UPS Store, 143 CadyCentre	248-344-1980
HKS, 235 E. Main	248-347-7050	120 W. Main, Suite 204	248-308-3992	Professional Services	
inForm Studio, 235 E. Main	248-449-3564	Knickerbocker Group of Raymond James Associates, Inc.,		aha!, 235 E. Main	313-312-0014
Joseph Mosey Architecture, 108 N. Center, Suite 205	248-515-4477	182 E. Main	248-349-3027	Advanced Technologies Consultants, 110 W. Main	248-348-2963
Lecole Planners LLC, 145 N. Center, Suite B	248-921-3929	Lendingpoint Mortgage Company, 133 W. Main, Suite 160	855-474-5363	Amaze Travel LLC, 107 E. Main, Suite 202	248-842-5113
Legacy Custom Builders, 120 W. Main, Suite 200	248-471-6988	LPL Financial, Tom Landis, 115 N. Center Suite 202	248-662-2000	Amity Coworking, 235 E. Main	248-946-8088
McKenna Associates, 235 E. Main	248-596-0920	Michael Berman PC, 186 E. Main Suite 300	248-468-3100	Arbor Consulting Group, 186 E. Main Suite 201	248-349-9002
Nicolette Interiors, 114 W. Main	248-305-8880	Navigant Oak, 107 N. Center, Suite B	248-308-3571	The Awkward Yeti, 235 E. Main	
P.E.C. Project Engineers & Consultants, 194 E. Main	248-238-2707	Orchard Creek Capital, 133 W. Main, Suite 290	248-308-3671	Circle Logistics, 410 E. Main	260-205-5094
Presley Architects, 108 N. Center, Suite 205	248-348-1124	Result Makers LLC, 133 W. Main, Suite 300	248-946-0014	Digital Roots, 235 E. Main	248-924-3906
Tutto Interiors, 115 N. Center Suite 201	248-348-8886	Ruoff Home Mortgage, 118 W. Main	248-773-7990	Flowdesign Inc., 200 N. Center, Second Floor	248-349-7250
Counseling		Sigma Investments, 182 E. Main, Suite 200	248-223-0122	Herta Communications & Marketing	
Arbor Psychology Group, 120 W. Main, Suite 207	734-738-0897	Steven Bonventre CPA, 107 E. Main, Suite 201	248-308-3544	200 N. Center, Second Floor	248-697-6836
Cheryl Mattison, LMSW, 120 W. Main, Suite 202	248-347-6110	Stratos Wealth Partners, LTD, 120 W. Main, Suite 201	248-773-6246	Incite Analytics, 120 W. Main, Suite 206	248-573-7333
Full Circle Psychology, 324 E. Main	248-773-7426	Tarpinian Financial Inc., 217 S. Center	248-347-3525	Insight Strategies, 133 W. Main, Suite 273	248-692-0008
Healing Connections Therapy, LLC, 324 E. Main	248-662-5845	Transamerica Financial Advisors, 311 E. Main, Suite B		Lovewell, 103 S. Center	248-773-7660
Insight Psychological, 120 W. Main, Suite 301	248-310-2346	Vos Financial, 126 W. Main	248-362-2200	Market Briefs, 114 E. Main	
Lanasky & Associates, 133 W. Main, Suite 131	248-308-3554	Walker Total Financial, 170 E. Main, LL 1	248-349-5400	MKX, 130 MainCentre	248-659-6591
Randy Bizer, LMSW CSW, 108 N. Center, Suite 204	248-895-8888	Washington Avenue Advisors, 117 E. Main, Suite 203	517-346-7968	Northville Storage, 190 E. Main	248-349-0719
Steven K Huprich, PHD, 107 E. Main, Suite 204	248-764-5751	Wealth Advantage Group, 131 E. Cady	248-773-8574	Peterson & Matz, Inc., 133 W. Main, Suite 231	248-476-3204
The Therapist LLC, 324 E. Main	810-279-0502	WWK Investments, Inc., 126 N. Center	248-449-8300	PF Michigan, 133 W. Main, Suite 272	248-344-9800
Dance Instruction		Funeral		Prime Staff Leasing, 324 E. Main	248-468-2550
Performers Edge Dance Co., 133 W. Main, Suite 190	248-349-1111	Casterline Funeral Home Inc., 122 W. Dunlap	248-349-0611	Professional Security Agency, 200 N. Center, Second Floor	248-914-2861
Dental		Insurance		Quick Help, Jordan Duff, 120 W. Main	248-756-7307
Hunter Orthodontics, 149 N. Center, Suite 101	248-449-1677	Bloom Agency, Inc., C. Harold, 108 W. Main	248-349-1252	Royal Truck & Trailer, 311 E. Cady	313-980-8500
Main Dental, 201 E. Main, Suite B	248-348-6780	Blue Sky Health Insurance Agency, 324 E. Main	734-335-0084	Stereo Brand Agency, 235 E. Main	313-737-3336
Preservation Dental, 371 E. Main	248-348-1313	Goosehead Insurance, 332 E. Main, Suite C	248-468-6299	Vector Marketing Corporation, 104 W. Main, Suite 102	734-525-5200
Rangel Orthodontics, 125 CadyCentre	248-348-8400	Paramount Automotive Agency, 133 W. Main, Suite 143	248-308-2629	Real Estate	
Education		Paramount Title Agency, 133 W. Main, Suite 155	248-308-2629	Andrew Daily Real Estate, 333 E. Cady	248-938-0000
Kumon Math & Reading Center of Northville, 114 MainCentre	248-347-4491	State Farm Lisa Boston, 209 S. Center	248-347-4480	Berkshire Hathaway HS, HWWB Realtors,	040 205 4500
Northville Academy, 133 W. Main, Suite 220	248-946-0100	Legal Services		133 W. Main, Suite 100	248-305-1500
Stemville, 141 N. Center, Suite 201	248-938-4182	Bagley & Langan, 128 N. Center	248-344-1880	Brandt Real Estate, 104 W. Main, Ste 300-308	248-938-0777
Financial Services		Corriveau Law Firm, 324 E. Main	248-380-6800	Coldwell Banker Weir Manuel, 201 CadyCentre, Suite 300	248-347-3050
The Accounting Office, 175 CadyCentre	248-449-9600	Grewal Law, 345 E. Cady	248-924-2330	Keller Williams Realty, 200 N. Center	248-380-8800
Baldwin Capital Management, 120 W. Main, Suite 203	248-348-6677	Hoeg Law Firm, 200 N. Center, Second Floor	734-234-8168	MainCentre Apartment Homes, 150 MainCentre	248-347-6811
Brinkel Kapolnek & Mulvihill PC, 115 N. Center Suite 200	248-380-9150	Kelly & Kelly, PC, 422 E. Main	248-348-0496	Martin & Wood Appraisal Group, 115 N. Center Suite 202	248-962-3890
Caliber Home Loans, 134 MainCentre	248-412-7700	Law Offices of Richard A. Green, Attorney		National Realty Centers, 116 W. Main	734-432-2002
CFO Group, 120 W. Main, Suite 300		133 W. Main, Suite 130	248-924-2354	NextHome All Pro Realty, 332 E. Main	248-308-3803
Comerica Bank, 129 E. Main	248-349-3301	Liedel Law Group, 133 W. Main, Suite 137	248-924-2786	R & D Land Development, 235 E. Main	248-349-7077
Comerica Bank Drive Thru ATM, 143 E. Dunlap		Michael Morris, 120 W. Main, Suite 303	248-277-3190	REMAX Dream Properties Northville, 138 MainCentre	248-515-7854
Community Financial Credit Union, 400 E. Main	248-348-2920	Mulcahy & Mulcahy Law Firm, 201 E. Main, Suite C	248-347-8888	Signature Sothebys, 311 E. Main	248-378-1000

DOWNTOWN NORTHVILLERESTAURANT GUIDE







Cafés and Restaurants

160 Main

160 E. Main St. (248) 773-7976 onesixtymain.com

Browndog Barlor

120 E. Main St. (248) 675-8596 browndogbarlor.com

Center Street Grille

135 N. Center St. (248) 924-3135 centerstreetgrillenorthville.com

Early Bird of Northville

333 E. Main St. (248) 348-1920

The Exchange Bar & Grill

157 E. Main St. (248) 349-1715 exchangebargrill.com

Garage Grill & Fuel Bar

202 W. Main St. (248) 924-3367 garagenorthville.com

Genitti's Hole-in-the-Wall

108 E. Main St. (248) 349-0522 genittis.com

Great White Buffalo Brewing

101 MainCentre greatwhitebuffalobrewingco.com

Joseph's Coney Island

113 W. Main St. (248) 380-6111 josephsconeyisland.com

Koji

146 Mary Alexander Ct. (248) 344-0888 kojisushi.com

Lava Grille Northville

133 W. Main St., Suite 201 (248) 938-4120 lavagrillenorthville.com

Le George Mediterranean Bistro

124 E. Main St. (248) 444-6790 legeorgebistro.com

The Little Salumi 137 E. Main St.

(248) 773-7640 thelittlesalumi.com

Los Tres Amigos

144 Mary Alexander Ct. (248) 773-7945 lostresamigosonline.com

Lucy & The Wolf

102 E. Main St. (248) 308-3057 lucyandthewolf.com

Mithai & Chai

345 E. Cady Street (248) 773-7589 mithaiandchai.com

New Bangkok Cuisine 250 N. Center St.

250 N. Center St. (248) 344-7808

Cafés and Restaurants continued...

North Center Brewing

410 N. Center St. (248) 444-7967 northcenterbrewing.com

Northville Sports Den

133 W. Main St. (248) 347-5993 northvillesportsden.com

Pizza Cutter

115 E. Dunlap (248) 348-3333 pizzacutters.com

Rebeccas' Family Restaurant & Ice Cream Parlor

134 N. Center St. (248) 348-2660 rebeccaswnorthville.com

Table 5

126 E. Main St. (248) 305-6555 table5.net

Tirami Su Ristorante

146 MainCentre (248) 735-0101 tiramisuofnorthville.com

Toria

115 E. Main St. (248) 924-3793 torianorthville.com

Tuscan Café

141 E. Main St. (248) 305-8629 thetuscancafe.com

Wagon Wheel Lounge

212 S. Main St. (248) 349-8686

Coffee, Specialty Food, Ice Cream, Yogurt

Dr. Smoothie Café

117 E. Dunlap St. (248) 773-5213 drsmoothie.cafe

Great Harvest Bread Company

139 E. Main St. (248) 344-4404 greatharvestnorthville.com

iBalance Yoga & Juice Bar

122 MainCentre (248) 795-0006 ibalance.co

Sugar Lu's

116 E. Main Street 248-773-7778 sugarlus.com

Red Dot Coffee Company

505 N. Center St. (248) 308-3989 reddotcoffeeco.com

Starbucks Coffee

302 E. Main St. (248) 344-1875 starbucks.com

Simply Wine

109 N. Center St. (248) 380-9463 simplywinenorthville.com

Sweet Brew 'N Spice Café

133 W. Main St., Suite 230 (248) 348-9737 sweetbrewnspicecafe.com

Tea Gather

135 E. Cady St. (248) 719-7411 teagathermi.com





Photos pictured clockwise: Toria, Lucy & The Wolf, Los Tres Amigos

RESTAURANT GUIDE COURTESY OF:

Downtown Development Authority 215 West Main Street, Northville, MI 48167 (248) 349-0345 / downtownnorthville.com